

PK – 8 Religion Curriculum Standards

May 2020





May 2020

Dear Friends in Christ.

The formation of disciples of Jesus Christ is at the heart of the mission of the Church, and it is the fundamental task of catechesis. While parents have the responsibility from God for the formation of their children in faith, the community of the Church stands ready to assist them.

In our Catholic schools and religious education programs, catechists and teachers are entrusted with the responsibility of helping to instruct and form disciples of Christ. For this reason, only those who live the Catholic faith, know and understand the doctrines and traditions of the Church, and are willing to teach the faith in a creative and comprehensive way are qualified to fulfill this important catechetical role.

After having reviewed these updates to the pre-K – 8 Religion Curriculum Standards, I make them normative for the Archdiocese of Omaha. Every teacher and catechist in Catholic elementary schools and parish religious education programs are to use these Standards in the design of curriculum and the selection of textbooks. The standards are also to be used in the training and evaluation of catechists and teachers. The Catechism of the Catholic Church and The National Directory for Catechesis are also to be used as basic references.

I offer my thanks to the committee who have shared their experience and knowledge of the faith to produce these Standards. They have built on the strengths of the previous edition while adding an important emphasis on evangelization and Christian anthropology and sexuality.

The whole Catholic community joins me in thanking the administrators, teachers and catechists whose faith and dedication are crucial to the formation of young disciples in the Church. May Jesus Christ the Teacher bless them and all of us with zeal and joy in carrying out his saving mission.

Sincerely yours in Christ,

Most Reverend George J. Lucas

+ George) Lucac

Archbishop of Omaha

Table of Contents

Acknowledgements	4
Introduction	5
Archdiocesan Mission Statement and Exit Standards	6
Religion Program Mission Statement	7
Religion Program and Essential Standards	8
Content Standards and Indicators Information	8
Prekindergarten Standards	11
Kindergarten Standards	17
1st Grade Standards	28
2nd Grade Standards	40
3rd Grade Standards	52
4th Grade Standards	62
5th Grade Standards	70
6th Grade Standards	79
7th Grade Standards	85
8th Grade Standards	90
Essential and Optional Prayers	96

Acknowledgements

We would like to thank the following individuals for their support and assistance in the writing of the *Archdiocese of Omaha Religion Curriculum Standards 2020.*

The Writing Team

Twelve K – 8 teachers worked on the revision of the Archdiocesan Standards and eleven schools will be involved in the PK - 8 Pilot. The teachers and the names of the piloting schools are below:

Dr. Michael Ashton Superintendent of Archdiocese of Omaha Schools

Marlena Leister 1st Grade Teacher, Holy Name Taylor Wiester 2nd Grade Teacher, Holy Cross

Stacie Baumgart 2nd Grade Teacher, Humphrey St. Francis Mary Pistek 2nd and 3rd Grade Teacher, St. Cecilia Ann Marie Baker 3rd Grade Teacher, St. Vincent de Paul

Jean Harper 4th Grade Teacher, St. Matthew the Evangelist Holly Wheeler 4th and 5th Grade Teacher, St. Thomas More Scott Becker 5th and 6th Grade Teacher, St. Boniface

Carol Sheridan

Rebecca Walters

Jacob Cortright

Frank Dunn

Tim Mueting

6th — 8th Grade Teacher, St. Mary's in Bellevue

7th and 8th Grade Teacher, St. James/Seton

7th and 8th Grade Teacher, Mary Our Queen

7th and 8th Grade Teacher, St. Vincent de Paul

Teacher, Roncalli Catholic High School, Omaha

Lori Christensen Teacher, Cedar Catholic Jr./Sr. High School, Hartington Kelli Koranda Teacher, Scotus Central Catholic High School, Columbus

Rev. Marcus Knecht Assistant Pastor St. James Parish, former teacher at St. Mary, O'Neill

Megan Fiedler Facilitator of Curriculum and Assessment
Vickie Kauffold Assistant Superintendent of Omaha Schools

Deacon Tim McNeil Chancellor of Archdiocese of Omaha

Special Acknowledgements

The Archdiocese of Omaha Catholic Schools Office offers a special appreciation to Archdiocese of Louisville, Kentucky and The Archdiocese of Washington, DC for their permission to adapt components of their Religion Standards during our writing process.

Introduction

The purpose of the PK -8 Religion Standards is to assist pastors, principals, and teachers in the Archdiocese of Omaha. This curriculum guide offers direction within the wider task of faith formation in which the family and the entire parish community are engaged. The Catholic faith is formed primarily in the family and is supported by the school, parish, and the local community. However, it is possible to set standards for our school religious education programs and measure achievement of those standards. It is intended that this material be used in the development of local religious education curriculum plans and for the training of teachers of religious education. A parish based appendix will be available by the end of 2020.

This guide forms the content of instruction for religious education as well as the "vehicle for growth in one's relationship with the Lord so that each may come to know him and live according to the truth he has given to us". (*USCCB Framework 1*) According to the National Directory of Catechesis (2005), the fundamental task of catechesis is the "formation of disciples of Jesus Christ." These standards directly support the USCCB's *Doctrinal Elements of a Curriculum Framework for the Development of Catechetical Materials of Young People of High School Age*, the curriculum followed by Archdiocese of Omaha secondary schools.

Administrators will use this guide to assist teachers in applying the desired Religious Education Standards to the specific grade levels. Teachers will use the guide as the basis for planning their lessons for the year. Use of this curriculum will assist students in attaining the Standards for which all are accountable. Teachers are required to spend 80% of their time teaching strictly from the guide with 20% of their time teaching concepts that enhance the curriculum.

Archdiocese of Omaha Catholic Schools Mission Statement

The mission of the Catholic Schools in the Archdiocese of Omaha, Nebraska, in cooperation with the parents, is an extension of the four-fold educational mission of the Catholic Church:

- To proclaim the message of faith and morals
- To foster community
- To encourage worship and prayer
- To motivate to serve others

Each school is to foster in students a personal relationship with Jesus Christ, educating them to become academically proficient and responsible, community-minded adults who will be active and loyal members of their Church and their country.

Archdiocese of Omaha Catholic Schools Exit Standards

All graduates of Catholic Schools in the Archdiocese of Omaha demonstrate:

- Knowledge of Catholic Church teachings of faith, morals and virtue
 - Knowledge of core disciplines and fine arts
 - Higher-order thinking skills
 - Effective communication skills
 - Effective social interaction skills
 - Independent learning skills
 - Life-long learning with the ability to access and utilize resources
- Knowledge of practices essential to:
 - Christ-centered families
 - Full participation in parish community life
 - Sound health in mind, body and spirit
 - Responsible stewardship
 - Mature, responsible, and sensible use of technology
 - Effective citizenship

Religion Program Mission Statement

The mission of Religious Education within the Archdiocese of Omaha is to teach students the truths of their Catholic faith and provide opportunities to encounter Jesus so they may become merciful missionary disciples, building up one Church.

-revised 2020

Program Standards and Essential Standards

Grade level specific performance standards and indicators are organized under the overriding Program Standards tied to the Tasks of Catechesis for grades kindergarten through eight.

Program and Essential Standards

Four Program Standards, based on the Pillars of Catechism, provide the framework for each grade level. They are color coded the same in every grade.

Program Standard 1 – Profession of Faith (green)

Program Standard 2 – The Celebration of the Christian Mystery (red)

Program Standard 3 – Life in Christ (yellow)

Program Standard 4 – Christian Prayer (blue)

Program Standards	Archdiocese of Omaha Essential Standards
Profession of Faith	Essential Standard 1: Demonstrate comprehension of the Catholic faith through explanation of the Creed
The Celebration of the Christian Mystery	Essential Standard 2: Demonstrate comprehension of the public worship of the Church by explaining the meaning and celebration of the liturgy and sacraments
Life in Christ	Essential Standard 3: Demonstrate comprehension of our life in Christ through applying the moral teaching of Christ to one's daily life
Christian Prayer	Essential Standard 4: Demonstrate comprehension of the necessity of an authentic prayer life by developing a personal relationship with the Lord

Content Standards and Indicators

Content Standards are written for every grade level. The writing team respects the spiraling nature of instruction within religion. While some of the Content Standards will have similarities from grade to grade, many of the indicators will become more complex and unique to each grade level.

See the example below in Table 1. The first number before the dash indicates the grade level of the standards. In the example below, **1** represents first grade. The number immediately following the dash identifies the Essential Standard. In this case it is Essential Standard **1** – Profession of Faith. The last number indicates the Content Standard. This is the seventh (**7**) Content Standard under the Essential Standard 1 – Profession of Faith for 1st Grade.

Table 1



1 –1.7 To recognize we are all called to be saints

Scripture: "May the eyes of your hearts be enlightened, that you may know what is the hope that belongs to his call, what are the riches of glory in his inheritance." (Ephesians 1:18)	
Indicators	
A. Begin to recognize the Communion of Saints.	
B. Understand what it means to be a saint.	
C. Describe the meaning of heaven - being happy with God forever.	
D. Identify and recall a saint's story.	
E.	
F.	

In Table 1 you will notice that there are four indicators (A., B., C., D.). These are measurable indicators that teachers can observe students mastering in some way. The blank row is a space for a teacher to add a measurable indicator that is used in their classroom.

Focus Standards

On the left side of Table 1 is a chevron pointing to Standard 1-1.7. The chevron \sum is placed to indicate that this particular standard has been selected as a **Focus Standard** by the writing team. Focus Standards have been selected as the foundational standards that must be included in curriculum planning. For example, when a student experiences an extended absence from school for medical or care related reasons, the Focus Standards are the key concepts that must be taught to that student.

Scripture Reference

The Standards include scripture references for each grade level standard, a provision that assists teachers in consistently connecting the student learning back to the revelation recorded in Sacred Scripture. Teachers are encouraged to implement some form of bible study in their curriculum development. The passages are from the New American Bible Revised Edition.

Human Sexuality Formation

See the example below in Table 2. This **2**nd grade standard can be found under Essential Standard **3**: Life in Christ, it is the fourth (**4**) Content Standard and has five indicators. You will notice *TOB* in the scripture passage. TOB refers to a collection of documents written by Pope Saint John Paul II titled Theology of the Body. You will notice TOB throughout the document as a way to highlight where the formation of human sexuality will come up in your curriculum development. An ad hoc committee established by the Archbishop Lucas vetted materials and supports the use of two programs to assist schools and parishes with this topic. From the publisher Ruah Woods, the series *Rooted* is their school based program and from St. Benedict Press, *LovED* is the parent/parish based program.

Table 2

2 –3.4 To identify God as the source of good desires in our hearts *TOB* Scripture: "...all good giving and every perfect gift is from above, coming down from the Father..." (James 1:17) Indicators A. Define virtue as the habit of choosing what is morally good. B. Explain that with God's help and grace, we can live a life of virtue. C. Identify focus virtues (respect, self-control, trust, and moderation). D. Explain that a pure heart is drawn to things that are true, good, and beautiful. E. Recognize Jesus as the source of hope through difficulty. F.

Evangelization

G.

Look at the example in Table 3. This is a **5**th Grade Standard from Essential Standard **3** – Life in Christ. It is the fifth (**5**) Content Standard with two recommended indicators. Notice *E* after the Content Standard. This refers to developing an awareness and practice of evangelization. Whether in our school communities, our parish communities, or greater communities, we want to encourage all to share the faith with others with confidence. The team read two guiding documents, Evangelii Nuntiandi written by Pope Paul VI and Evangelii Gaudium by Pope Francis, to form an understanding of this concept;

Table 3

5 –3.5 To understand the meaning of discipleship *E*
Scripture: "The harvest is abundant but the laborers are few; so ask the master of the harvest to send out laborer for his harvest." (Luke 10:2)
Indicators
A. Locate examples of discipleship in gospel stories.
B. Communicate ways they can imitate the disciples in Scripture.
C.
D.
A. Locate examples of discipleship in gospel stories. B. Communicate ways they can imitate the disciples in Scripture. C.

Profession of Faith	Essential Standard 1: Demonstrate comprehension of the Catholic faith through explanation of the Creed
PK –1.1 To Understand that	God created all things good
Scripture: The Creation Stor	y (Genesis 1)
	Indicators
A. Identify that God created	the world.
B. Give examples of God's of	creation.
C.	
D.	
	God gave us the Holy Family as a model for the Christian Family
Scripture: "The Boy Jesus L	ost in the Temple" (Psalm 139:13)
	Indicators
A. Illustrate members of you	
B. Illustrate members of the	
C. Identify Mary as the Moth	er of God.
D.	
E.	
	t the Bible is a special book that tells the story of God and his people
Scripture: "All scripture is if for training in righteousnes good work, the truth." (2 T	inspired by God and is useful for teaching, for refutation, for correction, and is, so that one who belongs to God may be competent, equipped for every imothy 3:16-17)
	Indicators
A. Show reverence for the Bi	ble.
B. Share and talk about Bible	stories.
C.	
D.	

The Celebration of the Christian Mystery	Essential Standard 2: Demonstrate comprehension of the public worship of the Church by explaining the meaning and celebration of the liturgy and sacraments
	isplay reverence for events celebrated during the liturgical year
Scripture: A time for every pu	
	Indicators
A. Talk about seasons of the 0	Church (Advent, Christmas, Lent, Easter)
В.	
C.	
	nurch buildings as special and sacred spaces
Scripture: "Keep my sabbath	ns, and reverence my sanctuary. I am the Lord." (Leviticus 19: 30)
	Indicators
A. Identify the Crucifix, Mary, a	
B. Participate appropriately in	rituals in a sacred space.
C.	
D.	
	rstanding that we use rituals as we are praying
Scripture: "For where two or (Matthew 18:20)	three are gathered together in my name, there I am in the midst of them"
	Indicators
A. Participate in prayer.	
B. Make the "Sign of the Cross	s" in correct order.
C.	
D.	
	we belong to the Church through Baptism
Scripture: The Baptism of th	e Lord (Luke 3:21-22)
	Indicators
	sed in Baptism. (Holy Water, Candle, white garment)
	no are at Baptisms. (family, priest or deacon, Godparents)
C.	
D.	

Life in Christ	Essential Standard 3: Demonstrate comprehension of our life in Christ through applying the moral teaching of Christ to one's daily life
PK -3.1 To show understandi in His image and likeness *E*	ng that God wants us to love ourselves and others because we are all made
Scripture: "before birth the (Isaiah 49:1)	Lord called me, from my mother's womb he gave me my name."
	Indicators
A. Draw a picture about the thi	ngs you love about yourself.
B. Tell how you feel when you	respect others.
C. Tell how you feel if respect	s shown to you.
D.	
E.	
PK –3.2 To identify the important	rtance of caring for God's creation
Scripture: "Let them know the 3:45)	nat you alone are the Lord God, glorious over the whole world." (Daniel
	Indicators
A. Draw pictures of ways you o	can take care of God's world.
B.	
C.	
PK -3.3 To develop an under ourselves	standing that Jesus was sent to teach us how to love others as we love
Scripture: "You shall love the Lord, you God, with all year heart, with all your being, with all your strength, and with all your mind and your neighbor as yourself." (Luke 10: 27-37)	
Indicators	
A. Demonstrate ways you can	show that you have a loving heart from God.
B. Act out loving choices.	
C.	
D.	

PK –3.4 To understand Jesus' teaching about sin and forgiveness
Scripture: Jesus and Zacchaeus (Luke 19:1-10)
Indicators
A. Talk about right and wrong choices.
B. Talk about ways we love each other.
C. Explain that all choices have consequences.
D.
E.
PK –3.5 To recognize God created each of us and our bodies out of love *TOB*
Scripture: "Your every act should be done with love." (1 Corinthians 16:14)
Indicators
A. Talk about how each person's body has a Circle of Grace that we need to respect. (*Intro to Circle of Grace)
B. Talk about how we love people even if they are different.
C.
D.
PK –3.6 To identify Church as a special family of God *E*
Scripture: "when he said to Abraham 'In your offspring all families of the earth shall be blessed'" (Acts 3: 25)
Indicators
A. Draw a picture of a Church and talk about what happens in it.
B. Name your parish and pastor.
C.
D.
PK –3.7 To recognize that the church is bigger than the world and has many members including the Communion of Saints
Scripture: "Then how does each of us hear them in his own native language?" (Acts 2:8)
Indicators
A. Recognize pictures of saints.
B. Tell how you can be like a saint.
C.
D.

PK –3.8 To recognize the call from God to show concern for others *E*
Scripture: Jesus and Lazarus for Dinner (John 12: 2-8)
Indicators
A. Pray for those in need.
B.
C.
PK –3.10 To recognize that God calls all people to holiness
Scripture: "Come after me, and I will make you fishers of men." (Mark 1: 17)
Indicators
A. Share a talent God gave you.
B. Talk about ways you can be holy and listen to God (obeying the commandments).
C.
D.

Christian Prayer	Essential Standards 4: Demonstrate comprehension of the necessity of an authentic prayer life by developing a personal relationship with the Lord
PK –4.1 To understand pray	er is a friendship with God
Scripture: "Probe me, God, me; lead me along an ancier	know my heart; try me, know my thoughts. See if there is a wicked path in nt path." (Psalm 139: 23-24)
	Indicators
A. Explain that God wants to	be close to him/her through prayer.
B. Identify that you can pray	anytime, anywhere, and about anything.
C.	
D.	
PK –4.2 To Identify how Jes	sus prayed and taught us to pray
Scripture: Jesus teaches u	s how to pray. (Matthew 6: 9-15)
	Indicators
A. Name places and times y	ou can pray.
B. Recognize that Jesus pra	ayed.
C. Pray for something you r	need.
D. Draw pictures of people y	ou know that pray.
E. Show what you do when	you pray. (kneeling, sitting, hands folded, eyes closed, etc.)
F.	
G.	

D () (E)	
Profession of Faith	Essential Standard 1: Demonstrate comprehension of the Catholic faith through explanation of the Creed
V 4.4 To Understand that	
	God created all things good
Scripture: The Creation Sto	
	Indicators
A. Identify that God is the	
B. Identify ways we are sp	ecial and created in God's image and likeness.
C. Give examples and illus	strate God's creation.
D. Articulate that everythin	g is a gift from God that needs to be appreciated.
E.	
F.	
K –1.2 To identify self and	family as belonging to God's family
Scripture: "You formed my	inmost being; you knit me in my mother's womb. (Psalm 139:13)
	Indicators
A. Define a family.	
	nited in marriage, together with their children, form a family. CCC2202 a communion of persons, a sign and image of the communion of the Father and the
Son and the Holy Spirit.	. CCC2205
B. Name the members of I	•
	art of God's family- the Church.
D.	
E.	
K-1.3 To know God as our	Father
Scripture: "Everyone who door will be opened." (Mat	asks, receives; and the one who seeks, finds; and to the one who knocks, the tthew 7:8)
	Indicators
A. State that God made us	out of love and will love us always.
B. Identify ways God shows	s love for us and how we can love him back.
C. Identify the roles of father	er/mother/guardian in their family.
D. Identifies Father (God) a	s the first person of the Trinity.
E.	
F.	

	1.4 To identify Jesus as the son of God
Scri	pture: Annunciation (Luke 2:10-14)
	Indicators
A.	Name Jesus as the Son of God and the second person in the Holy Trinity.
В.	Identify Jesus as the Savior of the World.
C.	
D.	
K –	1.5 To understand that the Holy Spirit lives inside us and guides us every day
	pture: "And I will ask the Father, and he will give you another Advocate, who will be with you always." nn 14: 16)
	Indicators
A.	Identify the Holy Spirit as the third person of the Holy Trinity.
B.	Identify the Holy Spirit as a gift.
C.	
D.	
K –	1.6 To understand that God gave us the Holy Family as a model for the Christian Family
Scri	pture: The Boy Jesus Lost in the Temple (Luke 2: 41-52)
	Indicators
A.	List the members of the Holy Family.
В.	Identify Mary as the Mother of God.
C.	Identify Joseph as the Adoptive Father of Jesus.
D.	Compare/contrast how his/her family is like Jesus's Family.
E.	Reiterate one Bible story about the Holy Family. (The Annunciation, The Visitation, The Nativity, The Presentation, The Finding in the Temple)
F.	
G	

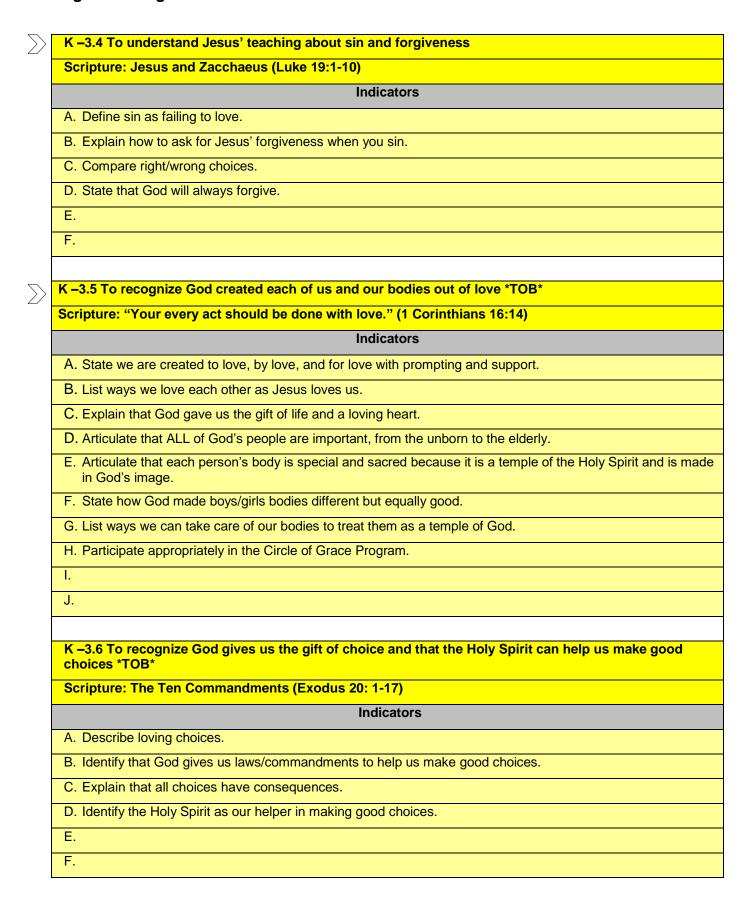
K -1.7 To define faith as believing in God		
K-1.7 To define faint as believing in God		
Scripture: "Have you come to believe because you have seen me? Blessed are those who have not seen and have believed." (John 20: 29)		
Indicators		
A. Explain that having faith is belief in something you cannot see.		
B. Give examples of other things we believe but cannot see. (air, wind, sound, feelings)		
C.		
D.		
K – 1.8 To understand that the Bible is a special book that tells the story of God and his people		
Scripture: "All scripture is inspired by God and is useful for teaching, for refutation, for correction, and for training in righteousness, so that one who belongs to God may be competent, equipped for every good work." (2 Timothy 3:16-17)		
Indicators		
A. Show reverence for the Bible.		
B. Explain that the Bible teaches us about God.		
C. Retell stories from the Old and New Testament. (Creation, Adam/Eve, Noah, Jonah, Moses/Ten Commandments, Daniel, Samuel, The Nativity, The Passion, The Resurrection)		
D. Understand that God has asked us to share the Gospel.		
E.		
F.		

The Celebration of the	Essential Standard 2: Demonstrate comprehension of the public			
Christian Mystery	worship of the Church by explaining the meaning and celebratic			
	of the liturgy and sacraments			
K –2.1 To understand and dis	splay reverence for events celebrated during the liturgical year			
Scripture: A time for every po	urpose. (Ecclesiastes 3:1-8)			
Indicators				
A. Recognize that the Liturgi	cal Year follows the Life of Christ.			
 B. Recognize the four weeks before Christmas as Advent and a time of waiting for Christmas. C. Recognize the 40 days before Easter as Lent and a time for preparation for Easter. D. Identify the events during Holy Week leading up to Easter. (Palm Sunday, Holy Thursday, Good Friday Holy Saturday) 				
			E.	
			F.	
K -2.2 To appreciate the chui	rch buildings as special and sacred spaces			
Scripture: "Keep my sabbath	s, and reverence my sanctuary. I am the Lord." (Leviticus 19: 30)			
	Indicators			
A. Label the sanctuary, tab	pernacle, altar, baptismal font, and the Stations of the Cross.			
B. Identify the Crucifix, Mar	ry, and St. Joseph in a church.			
C. Participate appropriately	in rituals in a sacred space.			
D.				
E.				
				
	als and appreciate how they tell us about God			
K –2.3 To identify sacramenta	als and appreciate how they tell us about God dwelling, O Lord of Hosts." (Psalm 84: 2)			
K –2.3 To identify sacramenta				
K –2.3 To identify sacramenta Scripture: "How lovely your o	dwelling, O Lord of Hosts." (Psalm 84: 2)			
K –2.3 To identify sacramenta Scripture: "How lovely your of A. Begin to describe sacrame	dwelling, O Lord of Hosts." (Psalm 84: 2) Indicators entals as symbols of God's active presence in our lives.			
K –2.3 To identify sacramenta Scripture: "How lovely your of A. Begin to describe sacrame	Indicators entals as symbols of God's active presence in our lives. ntals: Bible, crucifix, pictures of saints, The Holy Family, Rosary, Holy Water, et			
K –2.3 To identify sacramenta Scripture: "How lovely your of A. Begin to describe sacrame B. Identify these as sacrame	Indicators entals as symbols of God's active presence in our lives. ntals: Bible, crucifix, pictures of saints, The Holy Family, Rosary, Holy Water, et			

K -2.4 To show basic understanding that we use rituals as we are praying Scripture: "For where two or three are gathered together in my name, there I am in the midst of them." (Matthew 18:20) **Indicators** A. Demonstrate with reverence the learning of Church rituals (bowing, genuflecting, sitting, standing, kneeling, silence, sign of peace). Appropriately participate in prayer. Reverently make the "Sign of the Cross." D. E. K -2.5 To identify the Mass as the greatest prayer of our Church Scripture: "...singing psalms, hymns, and spiritual songs with gratitude in your hearts to God." (Colossians 3:16) **Indicators** Recount the message or story of a gospel from the school Mass. Identify that something special happens to the bread and wine at Mass. State that when people receive Holy Communion they receive Jesus. D. E. K – 2.6 To understand that we belong to the Church through Baptism Scripture: The Baptism of the Lord (Luke 3: 21-22) **Indicators** Identify Baptism as a special sign of God's welcoming him/her into His life and the life of the Church. Recognize that each time he/she is blessed with the Holy Water, he/she is reminded of his/her baptism. C.

D.

Life in Christ	Essential Standard 3: Demonstrate comprehension of our life in Christ through applying the moral teaching of Christ to one's		
	daily life		
K –3.1 To show understand in His image and likeness	ding that God wants us to love ourselves and others because we are all made *E*		
Scripture: "before birth t 49:1)	the Lord called me, from my mother's womb he gave me my name." (Isaiah		
	Indicators		
A. List things they like about themselves.			
B. Exhibit an acceptance and respect of others.			
C. List activities done to take care of themselves.			
D. List actions done to show love for others.			
E. Identify how it feels to respect others and how it feels when respect is not shown.			
F.			
G.			
K –3.2 To identify the imp	ortance of caring for God's creation		
	ortance of caring for God's creation w that you alone are the Lord God, glorious over the whole world." (Daniel		
Scripture: "Let them know			
Scripture: "Let them know 3:45)	w that you alone are the Lord God, glorious over the whole world." (Daniel		
Scripture: "Let them know 3:45) A. List ways we can take of	w that you alone are the Lord God, glorious over the whole world." (Daniel Indicators		
Scripture: "Let them know 3:45) A. List ways we can take of	Indicators care of God's world. (recycling, planting trees, turning off lights, pick up trash, etc.)		
Scripture: "Let them know 3:45) A. List ways we can take of B. Construct "I Care" state	Indicators care of God's world. (recycling, planting trees, turning off lights, pick up trash, etc.)		
A. List ways we can take of B. Construct "I Care" state C.	Indicators care of God's world. (recycling, planting trees, turning off lights, pick up trash, etc.)		
Scripture: "Let them know 3:45) A. List ways we can take of B. Construct "I Care" state C. D. K –3.3 To develop an und	Indicators care of God's world. (recycling, planting trees, turning off lights, pick up trash, etc.)		
Scripture: "Let them know 3:45) A. List ways we can take of B. Construct "I Care" state C. D. K –3.3 To develop an und ourselves Scripture: "You shall lo	Indicators care of God's world. (recycling, planting trees, turning off lights, pick up trash, etc.) ements to state how they can take care of God's world.		
Scripture: "Let them know 3:45) A. List ways we can take of B. Construct "I Care" state C. D. K –3.3 To develop an und ourselves Scripture: "You shall lo	Indicators care of God's world. (recycling, planting trees, turning off lights, pick up trash, etc.) ements to state how they can take care of God's world. erstanding that Jesus was sent to teach us how to love others as we love ove the Lord, you God, with all year heart, with all your being, with all your		
Scripture: "Let them know 3:45) A. List ways we can take of B. Construct "I Care" state C. D. K –3.3 To develop an und ourselves Scripture: "You shall lo	Indicators Care of God's world. (recycling, planting trees, turning off lights, pick up trash, etc.) Exements to state how they can take care of God's world. Perstanding that Jesus was sent to teach us how to love others as we love the Lord, you God, with all year heart, with all your being, with all your remind and your neighbor as yourself." (Luke 10: 27-37) Indicators		
Scripture: "Let them know 3:45) A. List ways we can take of B. Construct "I Care" state of C. D. K –3.3 To develop an undourselves Scripture: "You shall lostrength, and with all you A. Give examples of Jesus	Indicators Care of God's world. (recycling, planting trees, turning off lights, pick up trash, etc.) Exements to state how they can take care of God's world. Perstanding that Jesus was sent to teach us how to love others as we love the Lord, you God, with all year heart, with all your being, with all your remind and your neighbor as yourself." (Luke 10: 27-37) Indicators		
Scripture: "Let them know 3:45) A. List ways we can take of B. Construct "I Care" state C. D. K –3.3 To develop an undourselves Scripture: "You shall lostrength, and with all you A. Give examples of Jesus B. State the Golden Rule of Street Constructions of Jesus B. State the Golden Rule of Street Constructions of Jesus B. State the Golden Rule of Street Constructions of Jesus B. State the Golden Rule of Street Constructions of Jesus B. State the Golden Rule of Street Constructions of Jesus B. State the Golden Rule of Street Constructions of Jesus B. State the Golden Rule of Street Constructions of Jesus B. State the Golden Rule of Street Constructions of Jesus B. State the Golden Rule of Street Constructions of Jesus B. State the Golden Rule of Street Constructions of Jesus B. State the Golden Rule of Street Constructions of Jesus B. State Street B. State Street Constructions of Jesus B. State Street B. State B	Indicators Care of God's world. (recycling, planting trees, turning off lights, pick up trash, etc.) Exements to state how they can take care of God's world. Perstanding that Jesus was sent to teach us how to love others as we love the Lord, you God, with all year heart, with all your being, with all your remind and your neighbor as yourself." (Luke 10: 27-37) Indicators I loving actions.		
Scripture: "Let them know 3:45) A. List ways we can take of B. Construct "I Care" state C. D. K –3.3 To develop an undourselves Scripture: "You shall lostrength, and with all you A. Give examples of Jesus B. State the Golden Rule of Street Constructions of Jesus B. State the Golden Rule of Street Constructions of Jesus B. State the Golden Rule of Street Constructions of Jesus B. State the Golden Rule of Street Constructions of Jesus B. State the Golden Rule of Street Constructions of Jesus B. State the Golden Rule of Street Constructions of Jesus B. State the Golden Rule of Street Constructions of Jesus B. State the Golden Rule of Street Constructions of Jesus B. State the Golden Rule of Street Constructions of Jesus B. State the Golden Rule of Street Constructions of Jesus B. State the Golden Rule of Street Constructions of Jesus B. State Street B. State Street Constructions of Jesus B. State Street B. State B	Indicators care of God's world. (recycling, planting trees, turning off lights, pick up trash, etc.) ements to state how they can take care of God's world. erstanding that Jesus was sent to teach us how to love others as we love eve the Lord, you God, with all year heart, with all your being, with all your r mind and your neighbor as yourself." (Luke 10: 27-37) Indicators 'loving actions. r 'Do to others whatever you would have them do to you.' (Mt 7:12)		



K –3.7 To identif	y the Church as the special family of God *E*
Scripture: "wh (Acts 3: 25)	nen he said to Abraham 'In your offspring all families of the earth shall be blessed'"
	Indicators
A. State meanin	g of Church family.
B. Define Churc	h as a special place where families come to pray, praise God, and receive God's blessings.
C. Name his/her	r own parish and pastor.
D. Explain that N	Mass is a community celebration.
E.	
F.	
K –3.8 To recog Communion of	gnize that the church is bigger than the world and has many members including the Saints
Scripture: "The	n how does each of us hear them in his own native language?" (Acts 2:8)
	Indicators
A. Express that	the Catholic Church has members all over the world.
B. Identify the po	ope as the leader of all the world's Catholics.
C. Recognize th	at saints are part of our church family.
D. Define the ter	rm saint as a person in Heaven with God.
E. Identify a sair	nt and explain how they served God in a special way.
F. Describe how	v he/she can be like a saint.
G. Call upon a s	aint for intercession.
H.	
I.	
K -3.9 To show God loves all p	basic understanding that we love and respect people who are different from us just as eople
	you are a people holy to the Lord, your God; the Lord, your God has chosen you from all he face of the earth to be a people specially his own. " (Deuteronomy 7:6)
	Indicators
A. Articulate tha	t not everyone is Catholic or Christian.
B. Demonstrate	respect towards people who are different.
C.	
D.	

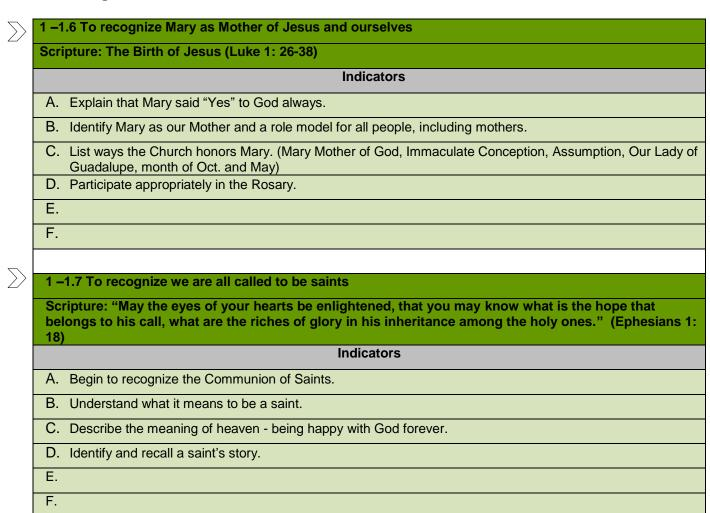
K –3.10 To recognize the call from God to show concern for others *E*			
Scripture: Jesus and Lazarus for Dinner (John 12: 2-8)			
Indicators			
A. Identify ways we are all in need of help from others.			
B. Pray for those in need, including deceased souls in Purgatory.			
C. Explain the importance of participating in stewardship activities in the school, parish, and community.			
D.			
E.			
K –3.11 To respond to Jesus's call to share the good news of the gospel and our Catholic Faith with those we meet *E*			
Scripture: "Go into the whole world and proclaim the gospel to every creature" (Mark 16:15-16)			
Indicators			
A. Share stories of Jesus's love and friendship with others.			
B. Retell a New Testament story where Jesus or disciples shared faith with others.			
C. Share his/her faith with others.			
D.			
E.			
K –3.12 To recognize that God calls all people to holiness			
Scripture: "Come after me, and I will make you fishers of men." (Mark 1: 17)			
Indicators			
A. Explain that God has a unique plan for all of us.			
B. Articulate that God wants us to use our gifts and talents to make the world better.			
C. Explain that living according to God's plan leads to true happiness.			
D. Identify vocation as a call from God. (priest, sister, monk, single, married)			
E. Articulate that their current vocation is to be holy and to listen to God.			
F.			
G.			

Christian Prover			
Christian Prayer	Essential Standards 4: Demonstrate comprehension of the		
	necessity of an authentic prayer life by developing a personal relationship with the Lord		
K –4 1 To understand pray	rer is a friendship with God		
	I, know my heart; try me, know my thoughts. See if there is a wicked path in		
	ent path." (Psalm 139: 23-24)		
	Indicators		
A. Explain that God wants t	to be close to him/her through prayer.		
B. Express different ways o	of praying including but not limited to song, silence, drawing, etc.		
C. Pray or sing using his/he	er own words about what is in his/her heart.		
D. Identify that you can pray anytime, anywhere, and about anything.			
E. Compare how building a friendship with God is like building friendships with others. (talking and listening to one another.)			
F.			
G.			
K –4.2 To Identify how Jes	sus prayed and taught us to pray		
Scripture: Jesus teaches	us how to pray. (Matthew 6: 9-15)		
	Indicators		
A. Recognize that Jesus s			
	spent time praying before His important choices.		
B. Explain that Jesus taug	pht His friends to pray the "Our Father."		
·	tht His friends to pray the "Our Father."		
C. Pray with Scripture usin	tht His friends to pray the "Our Father."		
C. Pray with Scripture usin D.	tht His friends to pray the "Our Father."		
C. Pray with Scripture usin D.	ght His friends to pray the "Our Father." Ing imagination. (Lectio Divina) Genesis 3:1-6, John 6: 1-14, Luke 2: 4-7		
C. Pray with Scripture usin D. E. K -4.3 To understand the Scripture: "Know that the	ght His friends to pray the "Our Father." Ing imagination. (Lectio Divina) Genesis 3:1-6, John 6: 1-14, Luke 2: 4-7		
C. Pray with Scripture usin D. E. K –4.3 To understand the	ght His friends to pray the "Our Father." Ing imagination. (Lectio Divina) Genesis 3:1-6, John 6: 1-14, Luke 2: 4-7 basic forms of prayer		
C. Pray with Scripture usin D. E. K-4.3 To understand the Scripture: "Know that the (Psalm 4:4)	pht His friends to pray the "Our Father." Ing imagination. (Lectio Divina) Genesis 3:1-6, John 6: 1-14, Luke 2: 4-7 Ing imagination. (Lectio Divina) Genesis 3:1-6, John 6: 1-14, Luke 2: 4-7 Ing imagination. (Lectio Divina) Genesis 3:1-6, John 6: 1-14, Luke 2: 4-7 Ing imagination. (Lectio Divina) Genesis 3:1-6, John 6: 1-14, Luke 2: 4-7 Ing imagination. (Lectio Divina) Genesis 3:1-6, John 6: 1-14, Luke 2: 4-7 Ing imagination. (Lectio Divina) Genesis 3:1-6, John 6: 1-14, Luke 2: 4-7		
C. Pray with Scripture usin D. E. K -4.3 To understand the Scripture: "Know that the (Psalm 4:4) A. Identify one of the four the	pht His friends to pray the "Our Father." Ing imagination. (Lectio Divina) Genesis 3:1-6, John 6: 1-14, Luke 2: 4-7 basic forms of prayer Lord works wonders for his faithful one; the Lord hears when I call out to him Indicators		
C. Pray with Scripture usin D. E. K -4.3 To understand the Scripture: "Know that the (Psalm 4:4) A. Identify one of the four the	the His friends to pray the "Our Father." Ing imagination. (Lectio Divina) Genesis 3:1-6, John 6: 1-14, Luke 2: 4-7 basic forms of prayer Lord works wonders for his faithful one; the Lord hears when I call out to him Indicators forms of prayer. (Adoration, Petition, Contrition, and Thanksgiving)		

pra	y, and seek my face and turn from their evil ways, I will hear them from heaven" (2 Chronicles 7
	Indicators
Α.	Identify that prayer is very important in his/her life.
В.	Give examples of people in his/her life who pray.
C.	Describe what I do when someone else is praying.
D.	
E.	
K -	4.5 To pray and recite traditional Catholic prayers
Scr	ripture: Annunciation and Visitation (Luke 1: 26-45)
Scr	ipture: Annunciation and Visitation (Luke 1: 26-45) Indicators
A.	Indicators
A. B.	Indicators Recite and make "The Sign of the Cross".
A. B.	Indicators Recite and make "The Sign of the Cross". Pray and recite the "Hail Mary".

	faith through explanation of the Creed.		
	oly Trinity, God's Family, and his/her role in it		
Scripture: Jesus' Mother and Brothers (Matthew 12: 46-50)			
	Indicators		
A. State belief that there are three persons in one God-The Holy Trinity.			
B. Identify the Sign of the Cross as a prayer naming the Persons of the Holy Trinity. C. State that God is love and He created us to share in that love.			
			D. Explain that Jesus create
E. Recognize that Baptism r	makes us members of the Church, which is the family of God.		
F. Identify God as our loving	g Father.		
G. Describe the meaning of	faith as a gift from God that enables us to follow Him.		
H.			
H.			
H. I.			
	oving Father and Creator		
I.			
1. 1 –1.2 To know God as a lo			
1. 1 –1.2 To know God as a lo	(Genesis 1:1-31) Indicators		
1 –1.2 To know God as a lo Scripture: Creation Story ((Genesis 1:1-31) Indicators Creator of everything.		
I. 1 –1.2 To know God as a lo Scripture: Creation Story (A. Recognize the Father as	(Genesis 1:1-31) Indicators Creator of everything. nows love for us.		
I. 1 –1.2 To know God as a lost scripture: Creation Story (A. Recognize the Father as B. Identify ways that God shows that God many control of the contro	(Genesis 1:1-31) Indicators Creator of everything. nows love for us.		
I. 1 –1.2 To know God as a lost scripture: Creation Story (A. Recognize the Father as B. Identify ways that God shows that God made D. Recognize that God	Indicators Creator of everything. hows love for us. de us out of love.		
I. 1 –1.2 To know God as a lost scripture: Creation Story (A. Recognize the Father as B. Identify ways that God shows that God made D. Recognize that God	Indicators Creator of everything. nows love for us. de us out of love. le each of us special with unique gifts and talents. ated me good and cares for me as a loving parent.		
I. 1 –1.2 To know God as a log Scripture: Creation Story (A. Recognize the Father as B. Identify ways that God shown C. Understand that God made D. Recognize that God made E. Understand that God creaters are considered by the constant of the constant	Indicators Creator of everything. nows love for us. de us out of love. le each of us special with unique gifts and talents. ated me good and cares for me as a loving parent.		
I. 1 –1.2 To know God as a log Scripture: Creation Story (A. Recognize the Father as B. Identify ways that God shows that God made D. Recognize that God made E. Understand that God creater F. Recognize that God reverse G. Indicate belief that God made for the earth.	Indicators Creator of everything. nows love for us. de us out of love. le each of us special with unique gifts and talents. ated me good and cares for me as a loving parent. lals Himself in all creation.		

	1.3 To know Jesus as the Son of God and see Him as a gift of the Father	
Scri	ipture: "Jesus, the Way to the Father." (John 14:1-14)	
	Indicators	
A.	Articulate that Jesus is the Son of God and the Son of Mary. He is both human and divine.	
B.	Recognize that God gave us Jesus to teach us how to love one another.	
C.	State meaning of the name of Jesus as "God saves" and the title of Christ as "anointed".	
D.		
E.		
	1.4 To read and comprehend stories of the Gospels	
Sc	ripture: The Parable of the Mustard Seed (Matthew 13: 31-32)	
	Indicators	
A.	Retell the story of Jesus's birth.	
B.	Describe Nazareth as the place where Jesus grew up.	
C. State that Jesus taught people using stories called parables.		
D.	State that Jesus performed miracles to show He was God.	
E.	Understand that Jesus prayed and taught his friends how to pray.	
F.	Understand that Gospel means "Good News".	
G.		
Н.		
1-	1.5 To recognize the influence of the Holy Spirit in our lives	
	ripture: "…The Advocate, the holy Spirit…will teach you everything and remind you of all that I told u." (John 14:26)	
	Indicators	
A.	Articulate how Spirit of God makes His home in us.	
B.	Identify the Holy Spirit as God's love alive in us.	
C.	Explain that the Bible was written by men and women who were inspired by the Holy Spirit.	
D.	Identify a time where the Holy Spirit worked in the life of a Biblical figure (Mary, Elizabeth, Pentecost, Baptism).	
E.		



	Celebration of the istian Mystery	Essential Standard 2: Demonstrate comprehension of the public worship of the Church by explaining the meaning and celebration of the liturgy and sacraments
1 –2.	.1 To identify Sacrament	s as signs of God's love and presence that give us grace
Scri	pture: "Remain in me, as	I remain in you" (John 15:4)
		Indicators
A.	Understand that the sacra	aments are our opportunity to encounter the love of Christ.
B.	Explain that Jesus gave the	ne sacraments to the Church.
C.	Identify that there are sev	en sacraments.
D.	Recognize a symbol of ea	ach sacrament.
E.		
F.		
1 –2	2.2 To understand that the	ne Sacrament of Baptism makes us members of the Church
	pture: "Go, therefore, an e Son, and of the holy S	d make disciples of all nations, baptizing them in the name of the Father, and
OI UI	e Son, and or the holy S	Indicators
Α.	Describe the sacrament of	f Baptism as the first sacrament allowing Christians to receive other sacraments.
В.		crament by which a person becomes a member of God's family and the Roman
C.	Identify that water and the	e Trinitarian formula are a necessary part of Baptism.
	Name ways he/she can p family.	ractice their baptismal call through loving actions and participating in the parish
E.	Explain that through Bapt	ism we receive the gifts of faith, hope, and love.
F.	Identify that many people	are baptized all over the world and belong to the Catholic Church.
G.		
Н.		
1 –2	2.3 To identify the churc	n as a sacred place where we meet God and show God our respect and love
		out the place which the Lord, your God chooses out of all your tribes and o put his name there." (Deuteronomy 12:5)
		Indicator
A.	Define sacred.	
	Explain why they show re Cross, and showing quiet	spect for the presence of God in the church by genuflecting, making the Sign of the reverence.
C.	Understand that Jesus is	present in the tabernacle.
		leave similar the manager of leave in the telegraphs
D.	Identify the red sanctuary	lamp signifying the presence of Jesus in the tabernacle.

F.

1 –2 with	2.4 To exhibit basic recognition of the Sacrament of the Eucharist as a sign of Jesus sharing himself us
Scri	pture: The Lord's Supper (Luke 22:14-20)
	Indicators
A.	Identify that Jesus ate a special meal with his friends on the night before he died - Holy Thursday. (Passover meal)
B.	Describe how Jesus said, "Do this in memory of me" and relate it to what is said at Mass.
C.	State that when the priest says the words of consecration during the Mass, the bread and wine become the Body and Blood of Jesus.
D.	Show understanding that the Mass is an opportunity to give thanks to God through active participation.
E.	Define Eucharist as "thanksgiving."
F.	Identify Holy Days of Obligation as the primary days for worship and Mass is not optional. (Sundays and Holy Days)
G.	Recognize the Mass as the greatest prayer of the Church.
H.	
I.	
syn	2.5 To increase understanding of what is happening at Mass, recognizing the meaning behind the nbols and gestures
	ripture: "Every day they devoted themselves to meeting together in the temple area and to breaking and in their homes" (Acts 2:46)
	Indicators
A.	Label the names of the ciborium, chalice, paten, and chasuble.
B.	Label the sacramentals in the church and their meanings. (altar, cross, tabernacle, sanctuary lamp, Easter candle, baptismal font, statues of saints, images of Mary, holy water fonts, and the Stations of the Cross.)
C.	Articulate the meanings of some gestures at Mass (signing gesture, during the gospel dialogue, and sign of peace).
D.	
E.	
1 –	2.6 To understand and display reverence for events celebrated in the liturgical year
Scr 6:2	ripture: "In an acceptable time, I heard you, and on the day of salvation I helped you" (2 Corinthians)
	Indicators
A.	Define the liturgical year as the seasons of the Church reflecting the Life of Christ.
B.	Identify the colors of the seasons of the liturgical year.
C.	
D.	

Grade Religion Standards				
Life in Christ	Essential Standard 3: Demonstrate comprehension of our life in Christ through applying the moral teaching of Christ to one's daily life			
1 –3.1 To understand that God	1 –3.1 To understand that God created us to love Him and our neighbor *E*			
Scripture: The Parable of the	Good Samaritan (Luke 10:29-37)			
Indicators A. Explain that God created us to know Him, to love Him, and to serve Him in this life and be happy with Forever in Heaven. B. Articulate that God calls us to love our neighbor as ourselves. C. Explain that as members of a family we care for one another, help one another, and love one another. D. Identify different kinds of families: our own family, our Church family, our community family, our school family, and our world family.				
			E.	
			F.	
			1 –3.2 To develop a moral con	science informed by Church teachings
Scripture: "Cleanse me with hyssop, that I may be pure; wash me, and I will be whiter than snow." (Psalm 51:9)				
Indicator				
A. Explain that God gives us the	ne gift of choice, free will, to choose to do what is good and avoid what is wrong.			
B. Describe some loving choice	B. Describe some loving choices.			
C. Recognize the Ten Commandments and the Greatest Commandment as laws that give us guidelines to make good choices.				
D.	D.			
E.				
1 –3.3 To make good choices	with the help of the Holy Spirit			
Scripture: "There is but one, v	vise and truly awesome, seated upon his throne – the Lord." (Sirach 1:8)			
	Indicators			
A. Articulate that God gives us	the grace to make good choices.			
B. Explain that the Holy Spirit h	nelps us make good choices.			
C. Identify positive and negative	e consequences of different choices.			
D.				
E.				

1 –3.4 To understand that God calls us to care for His creation *E*
Scripture: "Look at the birds in the skyyet your heavenly Father feeds them." (Matthew 6:26)
Indicators
A. Recognize ways he/she cares for God's world. (Recycle, plant trees, turn off lights, pick up trash, etc.)
B. Construct "I can" statements to state how they can take care of God's world.
C. Discuss why it is important to serve others through service projects.
D.
E.
1 –3.5 To recognize God created each of us out of love *TOB*
Scripture: "Father, they are your gift to me" (John 17:24)
Indicators
A. Explain that the human person was created with an ability to love, unlike other bodily creatures.
 Explain that God created each one of us unique and out of love. There is not and never will be another person like you.
C. Explain that God created us with a body and soul with which we can think, choose, and feel. He created us to choose to love Him.
D. State that love is to desire what is good for another person.
E. State that life is a gift and each person is created as a gift.
F.
G.
1 –3.6 To recognize that how we treat ourselves and our neighbor is based upon the dignity of the human person *TOB*
Scripture: "Do you not know that your body is a temple of the holy Spirit within you, whom you have from God, and that you are not your own?" (1 Corinthians 6:19)
Indicators
A. Define respecting ourselves as treating ourselves in a healthy way, in soul, mind, and body. (Temple of the Holy Spirit)
B. Define respecting others as respecting their souls, minds, differences, and bodies.
C. Demonstrate understanding that they should never be disrespectful of someone they disagree with.
D. Explain that true happiness comes when we make virtuous choices. (Definition of virtue - a good habit)
E. Participate appropriately in Circle of Grace program.
F.
G

1st G

 \sum

Grade Religion Standards
1 −3.7 To value what can be learned from family relationships *TOB*
Scripture: "Honor your father and your mother, that you may have a long life in the land the Lord your God is giving to you." (Exodus 20:12)
Indicators
A. Explain that within the family is where we first learn to give and receive love.
B. Explain that since no family is perfect or sinless, we first learn about forgiveness in our families.
C.
D.
1 –3.8 To understand that the Church is supernatural
Scripture: "living the truth in love, we should grow in every way into him who is the head, Christ." (Ephesians 4: 15)
Indicators
A. Define supernatural. (Something that comes from beyond what we can explain.)
B. Explain that Jesus Christ established the Church to give us what we need to get to Heaven and help us grow in holiness.
C. State that Jesus commanded His followers to help the Church grow.
D. Define the Communion of Saints. (The members of the Church, living and dead, as one Body.)
E. Explain that God wants all of us to be saints.
F. Explain that the saints help us to understand how to love and serve God and each other.
G. Articulate that people can praise, thank, and worship God inside and outside of the church.
H.
I.
1 –3.9 To understand that we grow in our faith by learning what we believe and by being active members of the Church *E*
Scripture: "Happy the one who listens to me, attending daily at my gates, keeping watch at my doorposts' (Proverbs 8:34)
Indicators
A. Explain that the Church has a mission to tell the world (Catholic and non-Catholic) about God's love.
B. Articulate that we grow in knowledge of God through the Church and receiving the sacraments.
C. Articulate that when our families pray, celebrate, and help others within the parish, the whole Church benefits.
D.

E.

1st G

1 -3.10 To understand the hierarchy of the Church Scripture: Peter's Declaration about Jesus (Matthew 16:13-19) Indicators A. Explain that Jesus appointed Peter as pope, as head of the Church, when He ascended into Heaven. B. Identify the current pope. C. Identify that the successors of the Apostles are the bishops. D. Identify the current Archbishop of Omaha. E. Explain that pastors are in charge of local parishes and identify their pastor(s). F. G. 1 -3.11 To understand that each person is called to a personal vocation to help them grow in holiness Scripture: Jesus Calls Matthew (Matthew 9: 9-13) Indicators A. Explain that a vocation is a call to happiness. B. State that Jesus shows us how to live. C. Define vocation and compare/contrast career and vocation. D. Explain the Sacrament of Matrimony and how married people can live a holy life. E. Explain the Sacrament of Holy Orders and give examples of how brothers, sisters, or nuns can live a holy life. F. Explain the vocation of consecrated life and give examples of how brothers, sisters, or nuns can live a holy life. G. H. 1 -3.12 To understand that God has generously given us many gifts and asks us to use them to build up the life of the Church "E" Scripture: The Parable of the Church "E" Scripture: The Parable of the Telents (Matthew 25: 14-30) Indicators A. List the gifts God gives to us that we can use to help others. B. List ways people give their time, treasure, and talent to the Church. C. D.	Grade Religion Standards
Indicators A. Explain that Jesus appointed Peter as pope, as head of the Church, when He ascended into Heaven. B. Identify the current pope. C. Identify that the successors of the Apostles are the bishops. D. Identify the current Archbishop of Omaha. E. Explain that pastors are in charge of local parishes and identify their pastor(s). F. G. 1 –3.11 To understand that each person is called to a personal vocation to help them grow in holiness Scripture: Jesus Calls Matthew (Matthew 9: 9-13) Indicators A. Explain that a vocation is a call to happiness. B. State that Jesus shows us how to live. C. Define vocation and compare/contrast career and vocation. D. Explain the Sacrament of Matrimony and how married people can live a holy life. E. Explain the Vocation of consecrated life and give examples of how brothers, sisters, or nuns can live a holy life. G. H. 1 –3.12 To understand that God has generously given us many gifts and asks us to use them to build up the life of the Church "E" Scripture: The Parable of the Talents (Matthew 25: 14-30) Indicators A. List the gifts God gives to us that we can use to help others. B. List ways people give their time, treasure, and talent to the Church. C.	1 –3.10 To understand the hierarchy of the Church
A. Explain that Jesus appointed Peter as pope, as head of the Church, when He ascended into Heaven. B. Identify the current pope. C. Identify that the successors of the Apostles are the bishops. D. Identify the current Archbishop of Omaha. E. Explain that pastors are in charge of local parishes and identify their pastor(s). F. G. 1 –3.11 To understand that each person is called to a personal vocation to help them grow in holiness Scripture: Jesus Calls Matthew (Matthew 9: 9-13) Indicators A. Explain that a vocation is a call to happiness. B. State that Jesus shows us how to live. C. Define vocation and compare/contrast career and vocation. D. Explain the Sacrament of Matrimony and how married people can live a holy life. E. Explain the Sacrament of Holy Orders and give examples of how priests and deacons can live a holy life. F. Explain the vocation of consecrated life and give examples of how brothers, sisters, or nuns can live a holy life. G. H. 1 –3.12 To understand that God has generously given us many gifts and asks us to use them to build up the life of the Church "E" Scripture: The Parable of the Talents (Matthew 25: 14-30) Indicators A. List the gifts God gives to us that we can use to help others. B. List ways people give their time, treasure, and talent to the Church. C.	Scripture: Peter's Declaration about Jesus (Matthew 16:13-19)
B. Identify the current pope. C. Identify that the successors of the Apostles are the bishops. D. Identify that the successors of the Apostles are the bishops. E. Explain that pastors are in charge of local parishes and identify their pastor(s). F. G. 1 –3.11 To understand that each person is called to a personal vocation to help them grow in holiness Scripture: Jesus Calls Matthew (Matthew 9: 9-13) Indicators A. Explain that a vocation is a call to happiness. B. State that Jesus shows us how to live. C. Define vocation and compare/contrast career and vocation. D. Explain the Sacrament of Matrimony and how married people can live a holy life. E. Explain the Sacrament of Holy Orders and give examples of how priests and deacons can live a holy life. F. Explain the vocation of consecrated life and give examples of how brothers, sisters, or nuns can live a holy life. G. H. 1 –3.12 To understand that God has generously given us many gifts and asks us to use them to build up the life of the Church *E* Scripture: The Parable of the Talents (Matthew 25: 14-30) Indicators A. List the gifts God gives to us that we can use to help others. B. List ways people give their time, treasure, and talent to the Church. C.	Indicators
C. Identify that the successors of the Apostles are the bishops. D. Identify the current Archbishop of Omaha. E. Explain that pastors are in charge of local parishes and identify their pastor(s). F. G. 1-3.11 To understand that each person is called to a personal vocation to help them grow in holiness Scripture: Jesus Calls Matthew (Matthew 9: 9-13) Indicators A. Explain that a vocation is a call to happiness. B. State that Jesus shows us how to live. C. Define vocation and compare/contrast career and vocation. D. Explain the Sacrament of Matrimony and how married people can live a holy life. E. Explain the Sacrament of Holy Orders and give examples of how priests and deacons can live a holy life. F. Explain the vocation of consecrated life and give examples of how brothers, sisters, or nuns can live a holy life. G. H. 1-3.12 To understand that God has generously given us many gifts and asks us to use them to build up the life of the Church "E" Scripture: The Parable of the Talents (Matthew 25: 14-30) Indicators A. List the gifts God gives to us that we can use to help others. B. List ways people give their time, treasure, and talent to the Church. C.	A. Explain that Jesus appointed Peter as pope, as head of the Church, when He ascended into Heaven.
D. Identify the current Archbishop of Omaha. E. Explain that pastors are in charge of local parishes and identify their pastor(s). F. G. 1-3.11 To understand that each person is called to a personal vocation to help them grow in holiness Scripture: Jesus Calls Matthew (Matthew 9: 9-13) Indicators A. Explain that a vocation is a call to happiness. B. State that Jesus shows us how to live. C. Define vocation and compare/contrast career and vocation. D. Explain the Sacrament of Matrimony and how married people can live a holy life. E. Explain the Sacrament of Holy Orders and give examples of how priests and deacons can live a holy life. F. Explain the vocation of consecrated life and give examples of how brothers, sisters, or nuns can live a holy life. G. H. 1-3.12 To understand that God has generously given us many gifts and asks us to use them to build up the life of the Church *E* Scripture: The Parable of the Talents (Matthew 25: 14-30) Indicators A. List the gifts God gives to us that we can use to help others. B. List ways people give their time, treasure, and talent to the Church. C.	B. Identify the current pope.
E. Explain that pastors are in charge of local parishes and identify their pastor(s). F. G. G. 1 –3.11 To understand that each person is called to a personal vocation to help them grow in holiness Scripture: Jesus Calls Matthew (Matthew 9: 9-13) Indicators A. Explain that a vocation is a call to happiness. B. State that Jesus shows us how to live. C. Define vocation and compare/contrast career and vocation. D. Explain the Sacrament of Matrimony and how married people can live a holy life. E. Explain the Sacrament of Holy Orders and give examples of how priests and deacons can live a holy life. F. Explain the vocation of consecrated life and give examples of how brothers, sisters, or nuns can live a holy life. G. H. 1 –3.12 To understand that God has generously given us many gifts and asks us to use them to build up the life of the Church *E* Scripture: The Parable of the Talents (Matthew 25: 14-30) Indicators A. List the gifts God gives to us that we can use to help others. B. List ways people give their time, treasure, and talent to the Church. C.	C. Identify that the successors of the Apostles are the bishops.
F. G. 1 -3.11 To understand that each person is called to a personal vocation to help them grow in holiness Scripture: Jesus Calls Matthew (Matthew 9: 9-13) Indicators A. Explain that a vocation is a call to happiness. B. State that Jesus shows us how to live. C. Define vocation and compare/contrast career and vocation. D. Explain the Sacrament of Matrimony and how married people can live a holy life. E. Explain the Sacrament of Holy Orders and give examples of how priests and deacons can live a holy life. F. Explain the vocation of consecrated life and give examples of how brothers, sisters, or nuns can live a holy life. G. H. 1 -3.12 To understand that God has generously given us many gifts and asks us to use them to build up the life of the Church *E* Scripture: The Parable of the Talents (Matthew 25: 14-30) Indicators A. List the gifts God gives to us that we can use to help others. B. List ways people give their time, treasure, and talent to the Church. C.	D. Identify the current Archbishop of Omaha.
G. 1 -3.11 To understand that each person is called to a personal vocation to help them grow in holiness Scripture: Jesus Calls Matthew (Matthew 9: 9-13) Indicators A. Explain that a vocation is a call to happiness. B. State that Jesus shows us how to live. C. Define vocation and compare/contrast career and vocation. D. Explain the Sacrament of Matrimony and how married people can live a holy life. E. Explain the Sacrament of Holy Orders and give examples of how priests and deacons can live a holy life. F. Explain the vocation of consecrated life and give examples of how brothers, sisters, or nuns can live a holy life. G. H. 1 -3.12 To understand that God has generously given us many gifts and asks us to use them to build up the life of the Church *E* Scripture: The Parable of the Talents (Matthew 25: 14-30) Indicators A. List the gifts God gives to us that we can use to help others. B. List ways people give their time, treasure, and talent to the Church. C.	E. Explain that pastors are in charge of local parishes and identify their pastor(s).
1 –3.11 To understand that each person is called to a personal vocation to help them grow in holiness Scripture: Jesus Calls Matthew (Matthew 9: 9-13) Indicators A. Explain that a vocation is a call to happiness. B. State that Jesus shows us how to live. C. Define vocation and compare/contrast career and vocation. D. Explain the Sacrament of Matrimony and how married people can live a holy life. E. Explain the Sacrament of Holy Orders and give examples of how priests and deacons can live a holy life. F. Explain the vocation of consecrated life and give examples of how brothers, sisters, or nuns can live a holy life. G. H. 1 –3.12 To understand that God has generously given us many gifts and asks us to use them to build up the life of the Church *E* Scripture: The Parable of the Talents (Matthew 25: 14-30) Indicators A. List the gifts God gives to us that we can use to help others. B. List ways people give their time, treasure, and talent to the Church. C.	F.
Indicators A. Explain that a vocation is a call to happiness. B. State that Jesus shows us how to live. C. Define vocation and compare/contrast career and vocation. D. Explain the Sacrament of Matrimony and how married people can live a holy life. E. Explain the Sacrament of Holy Orders and give examples of how priests and deacons can live a holy life. F. Explain the vocation of consecrated life and give examples of how brothers, sisters, or nuns can live a holy life. G. H. 1 –3.12 To understand that God has generously given us many gifts and asks us to use them to build up the life of the Church *E* Scripture: The Parable of the Talents (Matthew 25: 14-30) Indicators A. List the gifts God gives to us that we can use to help others. B. List ways people give their time, treasure, and talent to the Church. C.	G.
Indicators A. Explain that a vocation is a call to happiness. B. State that Jesus shows us how to live. C. Define vocation and compare/contrast career and vocation. D. Explain the Sacrament of Matrimony and how married people can live a holy life. E. Explain the Sacrament of Holy Orders and give examples of how priests and deacons can live a holy life. F. Explain the vocation of consecrated life and give examples of how brothers, sisters, or nuns can live a holy life. G. H. 1 –3.12 To understand that God has generously given us many gifts and asks us to use them to build up the life of the Church *E* Scripture: The Parable of the Talents (Matthew 25: 14-30) Indicators A. List the gifts God gives to us that we can use to help others. B. List ways people give their time, treasure, and talent to the Church. C.	
A. Explain that a vocation is a call to happiness. B. State that Jesus shows us how to live. C. Define vocation and compare/contrast career and vocation. D. Explain the Sacrament of Matrimony and how married people can live a holy life. E. Explain the Sacrament of Holy Orders and give examples of how priests and deacons can live a holy life. F. Explain the vocation of consecrated life and give examples of how brothers, sisters, or nuns can live a holy life. G. H. 1 –3.12 To understand that God has generously given us many gifts and asks us to use them to build up the life of the Church *E* Scripture: The Parable of the Talents (Matthew 25: 14-30) Indicators A. List the gifts God gives to us that we can use to help others. B. List ways people give their time, treasure, and talent to the Church. C.	1 –3.11 To understand that each person is called to a personal vocation to help them grow in holiness
A. Explain that a vocation is a call to happiness. B. State that Jesus shows us how to live. C. Define vocation and compare/contrast career and vocation. D. Explain the Sacrament of Matrimony and how married people can live a holy life. E. Explain the Sacrament of Holy Orders and give examples of how priests and deacons can live a holy life. F. Explain the vocation of consecrated life and give examples of how brothers, sisters, or nuns can live a holy life. G. H. 1 –3.12 To understand that God has generously given us many gifts and asks us to use them to build up the life of the Church *E* Scripture: The Parable of the Talents (Matthew 25: 14-30) Indicators A. List the gifts God gives to us that we can use to help others. B. List ways people give their time, treasure, and talent to the Church. C.	Scripture: Jesus Calls Matthew (Matthew 9: 9-13)
B. State that Jesus shows us how to live. C. Define vocation and compare/contrast career and vocation. D. Explain the Sacrament of Matrimony and how married people can live a holy life. E. Explain the Sacrament of Holy Orders and give examples of how priests and deacons can live a holy life. F. Explain the vocation of consecrated life and give examples of how brothers, sisters, or nuns can live a holy life. G. H. 1 –3.12 To understand that God has generously given us many gifts and asks us to use them to build up the life of the Church *E* Scripture: The Parable of the Talents (Matthew 25: 14-30) Indicators A. List the gifts God gives to us that we can use to help others. B. List ways people give their time, treasure, and talent to the Church. C.	Indicators
C. Define vocation and compare/contrast career and vocation. D. Explain the Sacrament of Matrimony and how married people can live a holy life. E. Explain the Sacrament of Holy Orders and give examples of how priests and deacons can live a holy life. F. Explain the vocation of consecrated life and give examples of how brothers, sisters, or nuns can live a holy life. G. H. 1 –3.12 To understand that God has generously given us many gifts and asks us to use them to build up the life of the Church *E* Scripture: The Parable of the Talents (Matthew 25: 14-30) Indicators A. List the gifts God gives to us that we can use to help others. B. List ways people give their time, treasure, and talent to the Church. C.	A. Explain that a vocation is a call to happiness.
D. Explain the Sacrament of Matrimony and how married people can live a holy life. E. Explain the Sacrament of Holy Orders and give examples of how priests and deacons can live a holy life. F. Explain the vocation of consecrated life and give examples of how brothers, sisters, or nuns can live a holy life. G. H. 1 –3.12 To understand that God has generously given us many gifts and asks us to use them to build up the life of the Church *E* Scripture: The Parable of the Talents (Matthew 25: 14-30) Indicators A. List the gifts God gives to us that we can use to help others. B. List ways people give their time, treasure, and talent to the Church. C.	B. State that Jesus shows us how to live.
E. Explain the Sacrament of Holy Orders and give examples of how priests and deacons can live a holy life. F. Explain the vocation of consecrated life and give examples of how brothers, sisters, or nuns can live a holy life. G. H. 1 –3.12 To understand that God has generously given us many gifts and asks us to use them to build up the life of the Church *E* Scripture: The Parable of the Talents (Matthew 25: 14-30) Indicators A. List the gifts God gives to us that we can use to help others. B. List ways people give their time, treasure, and talent to the Church. C.	C. Define vocation and compare/contrast career and vocation.
F. Explain the vocation of consecrated life and give examples of how brothers, sisters, or nuns can live a holy life. G. H. 1 -3.12 To understand that God has generously given us many gifts and asks us to use them to build up the life of the Church *E* Scripture: The Parable of the Talents (Matthew 25: 14-30) Indicators A. List the gifts God gives to us that we can use to help others. B. List ways people give their time, treasure, and talent to the Church. C.	D. Explain the Sacrament of Matrimony and how married people can live a holy life.
Iife. G. H. 1 –3.12 To understand that God has generously given us many gifts and asks us to use them to build up the life of the Church *E* Scripture: The Parable of the Talents (Matthew 25: 14-30) Indicators A. List the gifts God gives to us that we can use to help others. B. List ways people give their time, treasure, and talent to the Church. C.	E. Explain the Sacrament of Holy Orders and give examples of how priests and deacons can live a holy life.
H. 1 –3.12 To understand that God has generously given us many gifts and asks us to use them to build up the life of the Church *E* Scripture: The Parable of the Talents (Matthew 25: 14-30) Indicators A. List the gifts God gives to us that we can use to help others. B. List ways people give their time, treasure, and talent to the Church. C.	
1 –3.12 To understand that God has generously given us many gifts and asks us to use them to build up the life of the Church *E* Scripture: The Parable of the Talents (Matthew 25: 14-30) Indicators A. List the gifts God gives to us that we can use to help others. B. List ways people give their time, treasure, and talent to the Church. C.	G.
build up the life of the Church *E* Scripture: The Parable of the Talents (Matthew 25: 14-30) Indicators A. List the gifts God gives to us that we can use to help others. B. List ways people give their time, treasure, and talent to the Church. C.	H.
build up the life of the Church *E* Scripture: The Parable of the Talents (Matthew 25: 14-30) Indicators A. List the gifts God gives to us that we can use to help others. B. List ways people give their time, treasure, and talent to the Church. C.	
Indicators A. List the gifts God gives to us that we can use to help others. B. List ways people give their time, treasure, and talent to the Church. C.	
A. List the gifts God gives to us that we can use to help others. B. List ways people give their time, treasure, and talent to the Church. C.	Scripture: The Parable of the Talents (Matthew 25: 14-30)
B. List ways people give their time, treasure, and talent to the Church. C.	Indicators
C.	A. List the gifts God gives to us that we can use to help others.
	B. List ways people give their time, treasure, and talent to the Church.
D.	C.
	D.

rado Rongion Standardo
1 –3.13 To understand that God asks us to love all our neighbors and treat them justly *E*
Scripture: "Do not withhold any good from the owner when it is in your power to act." (Proverbs 3: 27-28)
(FTOVEIDS 3. 21-20)
Indicators
A. Articulate how we live the Great Commandment.
B. Demonstrate ways we show dignity and respect for people who are different from us either culturally, economically, or academically.
C. Retell stories from the New Testament where Jesus shows us how to live: Good Shepherd, Good Samaritan
D.
E.
1 –3.14 To understand that God calls us to spread the Gospel *E*
Scripture: "Go, therefore, and make disciples of all nations" (Matthew 28:19)
Indicators
A. Define evangelization as sharing how God works in a first grader's life.
B. Articulate that we are called to share our story of faith in Jesus and invite others to come to know and love His as we do.
C.
D.

Christian Prayer	Essential Standards 4: Demonstrate comprehension of the
	necessity of an authentic prayer life by developing a personal
	relationship with the Lord
1 –4.1 To understand that	at prayer is a relationship and requires listening to and talking to God
	ot know how to pray as we ought; but the Spirit itself intercedes with
inexpressible groanings	
	Indicators
A. Explain that the Holy S	Spirit will help us to pray as we ought.
B. Express the value of s	starting and ending the day with prayer.
C. Pray the different form	s of prayer: Adoration, Petition, Contrition, Intercession, and Thanksgiving.
D. Write and illustrate his	her own prayers of Adoration, Petition, Contrition, Intercession, and Thanksgiving
E. Pray using his/her owi	n words and pictures.
	na: Exodus 14:21-23 (Parting of the Red Sea), Matthew 14:22-32 (Jesus walking o
,.	not need to be afraid to pray at any time, any place, and for any reason.
Н.	,,,,,,,
1.	
•	
4 40 Ta avelain have la	and together we have to prove
	esus teaches us how to pray
Scripture: The Parable o	f the Pharisee and the Tax Collector (Luke 18: 9-14)
	Indicators
	mulcators
A. Retell the story of how	
<u> </u>	
<u> </u>	Jesus taught his disciples how to pray the Our Father in Scripture. (Matthew 6:9-1
B. Explain the meaning of	Jesus taught his disciples how to pray the Our Father in Scripture. (Matthew 6:9-1
B. Explain the meaning ofC. Pray reverently as Jes	Jesus taught his disciples how to pray the Our Father in Scripture. (Matthew 6:9-1
B. Explain the meaning of C. Pray reverently as Jest D.	Jesus taught his disciples how to pray the Our Father in Scripture. (Matthew 6:9-1
B. Explain the meaning of C. Pray reverently as Jest D. E.	Jesus taught his disciples how to pray the Our Father in Scripture. (Matthew 6:9-7 of the Our Father in age-appropriate language.
B. Explain the meaning of C. Pray reverently as Jest D. E.	Jesus taught his disciples how to pray the Our Father in Scripture. (Matthew 6:9-7 of the Our Father in age-appropriate language. Sus taught us. ificant prayers
B. Explain the meaning of C. Pray reverently as Jest D. E.	Jesus taught his disciples how to pray the Our Father in Scripture. (Matthew 6:9-7 of the Our Father in age-appropriate language. Sus taught us. ificant prayers its confidence in him, that if we ask anything according to his will, he hears to the confidence in him, that if we ask anything according to his will, he hears to the confidence in him, that if we ask anything according to his will, he hears to the confidence in him, that if we ask anything according to his will, he hears to the confidence in him, that if we ask anything according to his will, he hears to the confidence in him, that if we ask anything according to his will, he hears to the confidence in him, that if we ask anything according to his will, he hears to the confidence in him, that if we ask anything according to his will, he hears to the confidence in him, that if we ask anything according to his will, he hears to the confidence in him, that if we ask anything according to his will, he hears to the confidence in him, that if we ask anything according to his will, he hears to the confidence in him, that if we ask anything according to his will, he hears to the confidence in him, that if we ask anything according to his will, he hears to the confidence in him, that if we ask anything according to his will, he hears to the confidence in him, that if we ask anything according to his will, he hears to the confidence in him, that if we ask anything according to his will have also hears to the confidence in him, that if we ask anything according to his will have also hears to the confidence in him, that if we ask anything according to his will have also have a subject to the confidence in him, that if we ask anything according to his will have a subject to the confidence in him, that if we ask anything according to his will have a subject to the confidence in him, that if we are also have a subject to the confidence in him, that if we are also have a subject to the confidence in him and the confidence in him and the confidence in him and the
B. Explain the meaning of C. Pray reverently as Jest D. E. 1-4.3 To memorize sign Scripture: "we have the	Jesus taught his disciples how to pray the Our Father in Scripture. (Matthew 6:9-1 of the Our Father in age-appropriate language. sus taught us. ificant prayers
B. Explain the meaning of C. Pray reverently as Jest D. E. 1-4.3 To memorize sign Scripture: "we have the (1 John 5:14) A. Recite the following from	Jesus taught his disciples how to pray the Our Father in Scripture. (Matthew 6:9-1 of the Our Father in age-appropriate language. Sus taught us. ificant prayers is confidence in him, that if we ask anything according to his will, he hears in the Indicators Indicators
B. Explain the meaning of C. Pray reverently as Jest D. E. 1-4.3 To memorize sign Scripture: "we have the (1 John 5:14) A. Recite the following from The Sign of the Company of the	Jesus taught his disciples how to pray the Our Father in Scripture. (Matthew 6:9-1 of the Our Father in age-appropriate language. Sus taught us. ificant prayers is confidence in him, that if we ask anything according to his will, he hears in the Indicators Indicators
B. Explain the meaning of C. Pray reverently as Jest D. E. 1-4.3 To memorize sign Scripture: "we have the (1 John 5:14) A. Recite the following from The Sign of the Company of the	Jesus taught his disciples how to pray the Our Father in Scripture. (Matthew 6:9-1 of the Our Father in age-appropriate language. Sus taught us. ificant prayers is confidence in him, that if we ask anything according to his will, he hears to lindicators m memory:
B. Explain the meaning of C. Pray reverently as Jest D. E. 1-4.3 To memorize sign Scripture: "we have the (1 John 5:14) A. Recite the following from The Sign of the Control of the	Jesus taught his disciples how to pray the Our Father in Scripture. (Matthew 6:9-1 of the Our Father in age-appropriate language. Sus taught us. ificant prayers is confidence in him, that if we ask anything according to his will, he hears used in the matter of the confidence in him, that if we ask anything according to his will, he hears used in the matter of the confidence in him, that if we ask anything according to his will, he hears used in the confidence in him, that if we ask anything according to his will, he hears used in the confidence in him, that if we ask anything according to his will, he hears used in the confidence in him, that if we ask anything according to his will, he hears used in the confidence in him, that if we ask anything according to his will, he hears used in the confidence in him, that if we ask anything according to his will, he hears used in the confidence in him, that if we ask anything according to his will, he hears used in the confidence in him, that if we ask anything according to his will, he hears used in the confidence in him, that if we ask anything according to his will, he hears used in the confidence in him, that if we ask anything according to his will, he hears used in the confidence in him, that if we ask anything according to his will have a skenned in the confidence in him, that if we ask anything according to his will have a skenned in the confidence in him, the confidence i
B. Explain the meaning of C. Pray reverently as Jest D. E. 1-4.3 To memorize sign Scripture: "we have the (1 John 5:14) A. Recite the following from The Sign of the Control of the Good of the	Jesus taught his disciples how to pray the Our Father in Scripture. (Matthew 6:9-1 of the Our Father in age-appropriate language. Sus taught us. ificant prayers is confidence in him, that if we ask anything according to his will, he hears use and memory:
B. Explain the meaning of C. Pray reverently as Jest D. E. 1-4.3 To memorize sign Scripture: "we have the (1 John 5:14) A. Recite the following from The Sign of the Control of the	Jesus taught his disciples how to pray the Our Father in Scripture. (Matthew 6:9-1 of the Our Father in age-appropriate language. Sus taught us. ificant prayers is confidence in him, that if we ask anything according to his will, he hears used in the manner of the confidence in him, that if we ask anything according to his will, he hears used in the confidence in him, that if we ask anything according to his will, he hears used in the confidence in him, that if we ask anything according to his will, he hears used in the confidence in him, that if we ask anything according to his will, he hears used in the confidence in him, that if we ask anything according to his will, he hears used in the confidence in him, that if we ask anything according to his will, he hears used in the confidence in him, that if we ask anything according to his will, he hears used in the confidence in him, that if we ask anything according to his will, he hears used in the confidence in him, that if we ask anything according to his will, he hears used in the confidence in him, that if we ask anything according to his will, he hears used in the confidence in him, that if we ask anything according to his will, he hears used in the confidence in him, that if we ask anything according to his will, he hears used in the confidence in him, that if we ask anything according to his will he hears used in the confidence in him, that if we ask anything according to his will have also become a confidence in him, that if we ask anything according to his will have a confidence in him, that if we ask anything according to his will have also become a confidence in him, that if we ask anything according to his will have a confidence in him, that if we ask anything according to his will have a confidence in him, that if we are a confidence i
B. Explain the meaning of C. Pray reverently as Jest D. E. 1-4.3 To memorize sign Scripture: "we have the (1 John 5:14) A. Recite the following from The Sign of the Cour Father Hail Mary Glory Be Angel of God	Jesus taught his disciples how to pray the Our Father in Scripture. (Matthew 6:9-1 of the Our Father in age-appropriate language. Sus taught us. ifficant prayers is confidence in him, that if we ask anything according to his will, he hears use in memory: Cross
B. Explain the meaning of C. Pray reverently as Jest D. E. 1-4.3 To memorize sign Scripture: "we have the (1 John 5:14) A. Recite the following from The Sign of the Control of the	Indicators In memory: Total Service of the Our Father in Scripture of the Our Father in Scripture. (Matthew 6:9-1) In the Our Father in age-appropriate language. In the Our Father in age-appropriate language. Indicators Indicators Indicators Indicators In memory: In the Indicators In th
B. Explain the meaning of C. Pray reverently as Jest D. E. 1-4.3 To memorize sign Scripture: "we have the (1 John 5:14) A. Recite the following from The Sign of the Control of the	Jesus taught his disciples how to pray the Our Father in Scripture. (Matthew 6:9-1 of the Our Father in age-appropriate language. Sus taught us. ifficant prayers its confidence in him, that if we ask anything according to his will, he hears used in memory: Cross als separate with Fatima Prayer

	ipture: "For great is the Lord and highly to be praised; to be feared above all gods." Chronicles 16: 25)
<u> </u>	Indicators
A.	Explain that prayer to Jesus, as God, is called worship because God has the power to answer our prayers.
B.	Articulate that prayer to Mary is honoring her as the Mother of God and not worshipping her. We ask for help.
C.	Articulate that prayer to the saints is asking for help.
D.	
E.	
1-4	4.5 To recognize other prayer opportunities
Scr	ipture: "be gracious to me, Lord; to you I call all the day. " (Psalm 86:3)
	Indicators
Α.	Participate appropriately in: adoration, prayers for the dead in the month of November, the Rosary, prayer services, Stations of the Cross, and meditations.
B.	Connect the life of a saint with a common prayer. (Prayer to St. Michael, St. Francis, etc.)
C.	
D.	

Profession of Faith	Essential Standard 1: Demonstrate comprehension of the Catholic
	faith through explanation of the Creed
2 –1.1 To show understand	ing of the Nicene Creed
Scripture: "Always be read hope." (1 Peter 3:15)	y to give an explanation to anyone who asks for a reason for your
	Indicators
A. Define the meaning of cr	eed as a short summary of key beliefs.
Jesus), Four Pillars of the	of the Nicene Creed: Trinity, Paschal Mystery (Life, Death, and Resurrection of e Church (one, holy, catholic, apostolic)
C.	
D.	
2 –1.2 To show understand	ing that God reveals Himself in the Holy Trinity
	I one Spirit, as you were also called to the one hope of your call; one Lord, ne God and Father of all, who is over all and through all and in all."
	Indicators
A. Describe the Holy Trinity	as three persons in one God - Father, Son, and Holy Spirit.
B. Identify that God the Fath third person.	ner is the first person, Jesus the Son is the second person, and the Holy Spirit is the
third person. C. Relate the Holy Trinity to	
third person. C. Relate the Holy Trinity to	the Sign of the Cross.
third person. C. Relate the Holy Trinity to D. Explain how the Trinity is	the Sign of the Cross.
third person. C. Relate the Holy Trinity to D. Explain how the Trinity is E.	the Sign of the Cross.
third person. C. Relate the Holy Trinity to D. Explain how the Trinity is E. F.	the Sign of the Cross.
third person. C. Relate the Holy Trinity to D. Explain how the Trinity is E. F. 2 –1.3 To recognize that Go Scripture: "But the wisdom	the Sign of the Cross. a demonstration of God's love always with us.
third person. C. Relate the Holy Trinity to D. Explain how the Trinity is E. F. 2 –1.3 To recognize that Go Scripture: "But the wisdom	the Sign of the Cross. a demonstration of God's love always with us. od is holy, all wise, all-loving, and all-powerful a from above is first of all pure, then peaceable, gentle, compliant, full of
third person. C. Relate the Holy Trinity to D. Explain how the Trinity is E. F. 2 –1.3 To recognize that Go Scripture: "But the wisdom mercy and good fruits, with	the Sign of the Cross. a demonstration of God's love always with us. od is holy, all wise, all-loving, and all-powerful from above is first of all pure, then peaceable, gentle, compliant, full of hout inconstancy or insincerity." (James 3:17)
third person. C. Relate the Holy Trinity to D. Explain how the Trinity is E. F. 2 –1.3 To recognize that Go Scripture: "But the wisdom mercy and good fruits, with	the Sign of the Cross. a demonstration of God's love always with us. od is holy, all wise, all-loving, and all-powerful from above is first of all pure, then peaceable, gentle, compliant, full of hout inconstancy or insincerity." (James 3:17) Indicators
third person. C. Relate the Holy Trinity to D. Explain how the Trinity is E. F. 2 –1.3 To recognize that Go Scripture: "But the wisdom mercy and good fruits, with A. Identify signs of God's ho	a demonstration of God's love always with us. od is holy, all wise, all-loving, and all-powerful of from above is first of all pure, then peaceable, gentle, compliant, full of hout inconstancy or insincerity." (James 3:17) Indicators

Grade Rengion Standards
2 –1.4 To identify Jesus as the Son of God, born of the Virgin Mary
Scripture: "For a child is born to us, a son is given to us" (Isaiah 9:5)
Indicators
A. Define Son of God.
B. Explain that Jesus is both human and divine.
C. Define Jesus' name as "Savior" and the title of Christ as meaning "Anointed One."
D. Recount the Christmas story in chronological order, including the visit from the Angel Gabriel to Mary (Annunciation).
E.
F.
2 –1.5 To understand that Jesus Christ suffered under Pontius Pilate, died on the cross for our sins, was buried, and God resurrected from the dead
Scripture: "Amen, amen, I say to you, unless a grain of wheat falls to the ground and dies, it remains just a grain of wheat; but if it dies, it produces much fruit." (John 12:24)
Indicators
A. Retell what happened on Holy Thursday, Good Friday, Holy Saturday, and Easter Sunday.
B. Reflect upon the Stations of the Cross.
C. Define resurrection as the special word we use to describe God rising from the dead.
D.
E.
2 –1.6 To honor Mary as Jesus' mother and the Mother of the Church
Scripture: "Hail, favored one! The Lord is with you." (Luke 1:28)
Indicators
A. Identify Mary's role in Jesus' life, our lives, and the life of the Church.
B. Explain the meaning of the Hail Mary in age-appropriate language. (Luke 1:28,42)
C. State that Jesus Christ was born of the Virgin Mary.
D. Identify Mary as sinless.
E. Ask Mary to intercede for your intentions.
F.
G.



2 –1.7 To understand the Bible is a special book that tells who God is and how we live as God's children

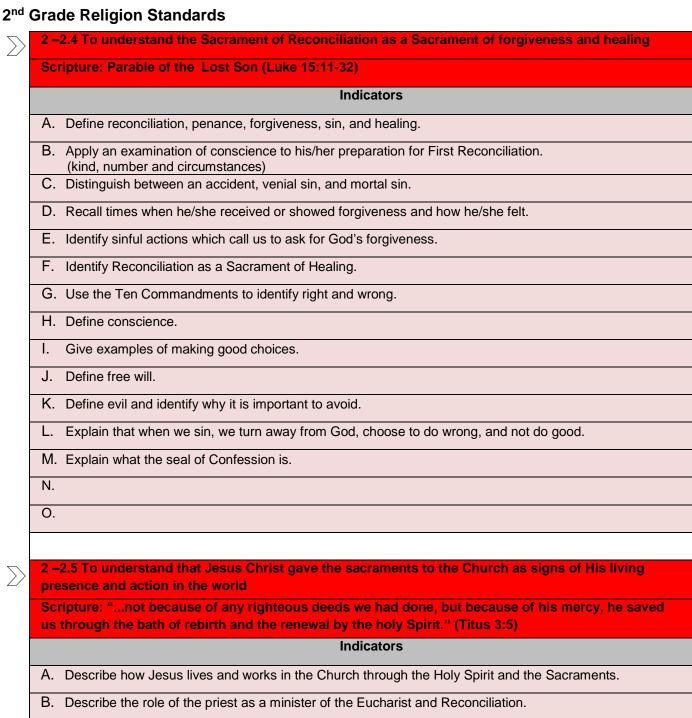
Scripture: "Your word is a lamp for my feet, a light for my path." (Psalm 119:105)

Indicators

- A. State that the Bible is God's word and contains stories teaching us how to know, love, and serve God.
- B. Explain that the Bible is the living word that reveals God to us.
- C. Identify the Gospels and what they teach us.
- D. Define parable.
- E. Articulate the difference between the Old and New Testaments.

	The Celebration of the	Essential Standard 2: Demonstrate comprehension of the public
	Christian Mystery	worship of the Church by explaining the meaning and celebration of
	Official mystery	the liturgy and Sacraments.
\Rightarrow	2 –2.1 To identify the Sacran	nents of Initiation and the signs, symbols, and effects of each
		aptized, every one of you, in the name of Jesus Christ for the forgiveness of
	your sins; and you will reces	eve the gift of the holy Spirit." (Acts 2:38)
		Indicators
	A. Describe Sacraments as vis	sible signs of God's action in our lives.
	B. Identify Baptism, Eucharist,	and Confirmation as Sacraments of Initiation.
	C. Define sacramental signs, s	ymbols, and effects.
	D. Define God's grace as a sp	ecial gift of love and action in our lives.
\rightarrow	2 –2.2 To exhibit understand by the priest at Mass	ing of the real presence of Jesus Christ in the Eucharist when consecrated
		bread, said the blessing, broke it, and gave it to them saying, "This is my
		r you; do this in memory of me." (Luke 22:19)
		Indicators
	A. Explain the Real Presence	of Jesus in the consecration.
		ing of the Sacrament of Holy Communion.
	C. State how Jesus is the cent	er of our lives as Christians.
	D. Demonstrate reverence dur	ing reception of Holy Communion.
\sum	2 –2.3 To understand that the the source of our lives as Cl	e Sacrament of the Eucharist unites us with the living Christ who is
	Scripture: "Jesus said to the	m, "I am the bread of life; whever comes to me will never hunger, and
	whoever believes in me will	Indicators
	A. Explain why a word mean	ng "thanksgiving" is used to name what we receive at Communion.
	B. Write a prayer to Jesus the	anking him for his life in the Eucharist and in us.
	C. Explain that the Last Supp	per is the Institution of the Eucharist.
	D.	
	E.	
	_ .	

C. Name the Seven Sacraments.



D.

E.



2 –2.6 To identify the parts of the Mass

Scripture: "On the first day of the week, when we gathered to break bread...." (Acts 20:7a)

Indicators

- A. Identify the Eucharist as the source and summit of our faith.
- B. Sort parts of the Mass into Liturgy of the Word or Liturgy of the Eucharist.
- C. Identify the Gloria as a prayer of praise.
- D. Demonstrate familiarity with the prayer responses of the Mass.
- E. Understand that during the Eucharistic Prayer the Holy Spirit works through the words of the priest to change the bread and wine into the Body and Blood of Jesus: this is called transubstantiation.
- F. Understand that the priest or deacon ends Mass by sending us forth to love and serve others.
- G.
- Н.

Life In Christ	Essential Standard 3: Demonstrate comprehension of our life in
	Christ through applying the moral teaching of Christ to one's daily
	life
TOB	selves as good and deserving of love, created in God's image and likeness.
	es not love does not know God. In this way the love of God was revealed to us: nto the world so that we might have life through him." (1 John 4: 8-9)
	Indicators
A. Discuss respecting or	urselves and others, as being made in the image of God.
B. Explain that we love b	pecause God has loved us first.
C. Define love as when	we turn towards God and choose to do what is right and good.
D.	
E.	
2 –3.2 To identify how w	re show our love for Jesus by following Him through our actions *E*
Scripture: "For the Son for many." (Mark 10:45)	of Man did not come to be served, but to serve and to give his life as a ransom
	Indicators
A. Give examples of act	ons that show we know, love, and serve Jesus, ourselves, and others.
B. Participate appropriat	ely in the Circle of Grace Program.
taught us.	al Teaching as how the Church teaches us to treat others and all creation as Jesus
D.	
E.	
2 –3.3 To understand th and *E*	at we are given gifts from God and are called to share these with others *TOB*
Scripture: "No one has	greater love than this, to lay down one's life for one's friends." (John 15:13)
	Indicators
A. Define and list his/her	gifts and ways that they can be shared and received.
B. Explain that Jesus is	the model of a human person being a gift.
C. Acknowledge that life	is a gift and each person is created as a gift.
D. Identify how God's gif	t of grace affects our lives and how we treat others.
E.	
F.	

O O A Tari law (16 O o Law (Law company) and Law (Law company) and A TO D*
2 –3.4 To identify God as the source of good desires in our hearts *TOB*
Scripture: "all good giving and every perfect gift is from above, coming down from the Father" (James 1:17)
Indicators
A. Define virtue as the habit of choosing what is morally good.
B. Explain that with God's help and grace, we can live a life of virtue.
C. Identify focus virtues (respect, self-control, trust, and moderation).
D. Explain that a pure heart is drawn to things that are true, good, and beautiful.
E. Recognize Jesus as the source of hope through difficulty.
F.
G.
2 –3.5 To understand that there are many Christians who are baptized and have a common belief in God, but belong to other churches and ecclesial communities
Scripture: "For in one Spirit we were all baptized into one body, whether Jews or Greeks, slaves or free persons, and we were all given to drink of one Spirit." (1 Corinthians 12:13)
Indicators
A. Recognize there are other denominations of Christianity.
B. Explain that other Christians share a common baptism and belief in Jesus.
C. State that we are baptized only once, leaving a permanent mark.
D.
E.
2 –3.6 To identify the parish as a faith community of the Catholic Church, with the pastor as the head of the parish
Scripture: "We must consider how to rouse one another to love and good works. We should not stay away from our assembly" (Hebrews 10: 24-25)
Indicators
A. Define a parish, name the parish to which he/she belongs, and describe what the parish does.
B. Define pastor, state the name of the pastor, and define his role in the parish.
C. Explain that in the parish, the sacramental life is celebrated and lived, which helps us grow closer to God.
D.
E.

ripture: "For as in one body we have many parts, and all the parts do not have the same function, so
though many, are one body in Christ and individually parts of one another." (Romans 12: 4-5)
Indicators
Define community.
Explain how the parish helps us to serve others.
Describe how belonging to the parish helps us grow closer to God and feel like a part of a community.
Describe how the Communion of Saints is effective in his/her life.
-3.8 To understand that all Christians follow Jesus as the Way, the Truth, and the Life
ipture: "No disciple is superior to the teacher; but when fully trained, every disciple will be like his cher." (Luke 6:40)
Indicators
Describe what it means to be a disciple of Jesus.
List ways his/her parents/guardians help him/her to live the way Jesus wants.
Describe that when we pray in Jesus' name, He listens.
3.9 To state that God calls each of us to serve in special ways
ripture: "Call to me, and I will answer you…" (Jeremiah 33:3)
Indicators
Describe ways in which we love and serve one another.
Define vocation as a calling from God at each moment in one's life.
List special types of calls to serve: priest, religious life, married life, single life, and deacons.
Reflect on the unique ways God speaks to him/her and the joy received when living out His plan.
3 ii

2 –3.10 To understand that as Catholic Christians, students have a responsibility to become actively involved in the mission of the Church as servants of the world Scripture: "...learn to do good. Make justice your aim; redress the wronged, hear the orphan's plea, defend the widow." (Isaiah 1:17) **Indicators** A. List ways to become fully involved in our family, community, and world (care of others, feed the hungry, provide for the poor, comfort the sick, and be God's hands on earth). B. Illustrate ways he/she can respect and celebrate the diversity of one another. C. Explain the meaning of "Blessed are the peacemakers." D. Define social justice as treating every human being with respect and dignity. Ε. F. 2 -3.11 To understand that we are called to share what we have with others Scripture: "As each one has received a gift, use it to serve one another as good stewards of God's varied grace." (1 Peter 4: 10) **Indicators** A. Recognize that we live in respectful relationships with all human persons belonging to the family of God. B. Brainstorm practical ways in which we can get involved in community projects. C. Define stewardship as sharing time, talent, and treasure to build the Kingdom of God.

D. E.

Christian Prayer	Essential Standards 4: Demonstrate comprehension of the necessity of an authentic prayer life by developing a personal relationship with the Lord
2 –4.1 To understand th	at prayer is essential to our life with God
Scripture: "Rely on the	mighty Lord; constantly seek his face." (1 Chronicles 16: 11)
	Indicators
A. Describe prayer as im	portant because it is communication with God.
B. Express personally he	ow prayer helps him/her to be close to God.
C. Identify and write diffe	erent forms of prayer (adoration, contrition, thanksgiving, and petition)
D. Pray using Lectio Div	ina.
E.	
F.	
	esus taught us how to pray
	peoplehumble themselves and pray, and seek my face and turn from their evi om heaven and pardon their sins and heal their land." (2 Chronicles 7: 14)
	Indicators
A. Explain the important	e of forgiveness in the "Our Father."
B. Retell how Jesus tead	ches us to pray to God our Father.
C. Articulate that God kr	lows what we need even before we ask.
D.	
E.	
	we pray alone and with the Church community, especially at Mass
	s of [your] hearts be enlightened, that you may know what is the hope that t are the riches of glory in his inheritance amount the holy ones." (Ephesians 1
	Indicators
A. Compare/Contrast wa	ays we pray alone and with others. (privately, meditation, singing, art, etc.).
B. Identify Mass as our of	central prayer as a community.
C. Discuss how the Mas	s unites us as Catholics through our active participation.
D.	
E.	

\geq	2 –4.4 To understand how faith helps us to pray and believe in Jesus' living presence without seeing Him
	Scripture: "But if any of you lack wisdom, he should ask God who gives to all generously and
	ungrudgingly, and he will be given it. But he should ask in faith, not doubting…" (James 1: 5-6)
	Indicators
	A. Define faith as belief in something you cannot see.
	B. Recite a simple act of faith, such as, "O my God, I believe in You".
	C. Explain how God gave us Jesus to be our Good Shepherd on our journey through life.
	D. Compare the presence and power of Jesus to other things we cannot see but know exist (wind, air, feelings).
	E.
	F.
-	
>	2 –4.5 To state that God forgives us when we ask Him for forgiveness in prayer
	Scripture: "If we acknowledge our sins, he is faithful and just and will forgive our sins and cleanse us from every wrongdoing." (1 John 1: 9)
	Indicators
	A. Recite the Act of Contrition.
	B. Explain the parts of the Act of Contrition in age-appropriate language.
•	C. Explain that when we say the Act of Contrition, we have the intention of doing penance or a loving act of kindness and prayer.
	D.
ŀ	E.

Profession of Faith	Essential Standard 1: Demonstrate comprehension of the Catholic faith through explanation of the Creed
3 –1.1 To identify the Holy T	
	gives us security with you in Christ and who anointed us is God; he has also to the Spirit in our hearts as a first installment." (2 Corinthians 1:21-22)
	Indicators
A. Identify the Holy Trinity.	
B. Define Creed (belief).	
C. Explain the difference between	ween the Nicene and Apostles' Creed.
D. Describe how God the Fat	ther, God the Son, and God the Holy Spirit are one.
E.	
F.	
3 –1.2 To understand God's	s promise of forgiveness
Scripture: " Though your	s promise of forgiveness sins be like scarlet, they may become white as snow; Though they be red lik white as wool." (Isaiah 1: 18)
Scripture: " Though your	sins be like scarlet, they may become white as snow; Though they be red lik
Scripture: " Though your	sins be like scarlet, they may become white as snow; Though they be red like white as wool." (Isaiah 1: 18) Indicators
Scripture: " Though your crimson, they may become to A. Retell an Old Testament s	sins be like scarlet, they may become white as snow; Though they be red like white as wool." (Isaiah 1: 18) Indicators
Scripture: " Though your crimson, they may become to A. Retell an Old Testament s	sins be like scarlet, they may become white as snow; Though they be red like white as wool." (Isaiah 1: 18) Indicators Story of forgiveness.
A. Retell an Old Testament s B. Describe how God shows C. Define sin and sorrow.	sins be like scarlet, they may become white as snow; Though they be red like white as wool." (Isaiah 1: 18) Indicators Story of forgiveness.
A. Retell an Old Testament s B. Describe how God shows C. Define sin and sorrow.	sins be like scarlet, they may become white as snow; Though they be red like white as wool." (Isaiah 1: 18) Indicators Story of forgiveness. Iove and forgiveness for His people.
A. Retell an Old Testament s B. Describe how God shows C. Define sin and sorrow. D. Demonstrate why people s	sins be like scarlet, they may become white as snow; Though they be red like white as wool." (Isaiah 1: 18) Indicators Story of forgiveness. Iove and forgiveness for His people.
A. Retell an Old Testament s B. Describe how God shows C. Define sin and sorrow. D. Demonstrate why people s E.	sins be like scarlet, they may become white as snow; Though they be red like white as wool." (Isaiah 1: 18) Indicators Story of forgiveness. Iove and forgiveness for His people.
A. Retell an Old Testament s B. Describe how God shows C. Define sin and sorrow. D. Demonstrate why people s E. F.	sins be like scarlet, they may become white as snow; Though they be red like white as wool." (Isaiah 1: 18) Indicators Story of forgiveness. Iove and forgiveness for His people.
A. Retell an Old Testament s B. Describe how God shows C. Define sin and sorrow. D. Demonstrate why people s E. F.	sins be like scarlet, they may become white as snow; Though they be red like white as wool." (Isaiah 1: 18) Indicators Story of forgiveness. Iove and forgiveness for His people. Should be sorry and accept God's forgiveness.
A. Retell an Old Testament s B. Describe how God shows C. Define sin and sorrow. D. Demonstrate why people s E. F. 3 –1.3 To identify the Communications of the communication o	sins be like scarlet, they may become white as snow; Though they be red like white as wool." (Isaiah 1: 18) Indicators Story of forgiveness. Iove and forgiveness for His people. Should be sorry and accept God's forgiveness.
Scripture: " Though your crimson, they may become of the crimson, they may be come of the crimson, they may be come of the crimson	sins be like scarlet, they may become white as snow; Though they be red like white as wool." (Isaiah 1: 18) Indicators Story of forgiveness. Iove and forgiveness for His people. Should be sorry and accept God's forgiveness. Inandments as guides for doing good Sodom, keep the commandments, and the Lord will bestow her upon you."
A. Retell an Old Testament s B. Describe how God shows C. Define sin and sorrow. D. Demonstrate why people s E. F. 3 –1.3 To identify the Comm Scripture: "If you desire wis (Sirach 1: 26) A. Describe each Commanda	sins be like scarlet, they may become white as snow; Though they be red like white as wool." (Isaiah 1: 18) Indicators Story of forgiveness. Iove and forgiveness for His people. Should be sorry and accept God's forgiveness. Inandments as guides for doing good Sdom, keep the commandments, and the Lord will bestow her upon you." Indicators
A. Retell an Old Testament s B. Describe how God shows C. Define sin and sorrow. D. Demonstrate why people s E. F. 3 –1.3 To identify the Comm Scripture: "If you desire wis (Sirach 1: 26)	sins be like scarlet, they may become white as snow; Though they be red like white as wool." (Isaiah 1: 18) Indicators Story of forgiveness. Iove and forgiveness for His people. Should be sorry and accept God's forgiveness. Inandments as guides for doing good Sodom, keep the commandments, and the Lord will bestow her upon you." Indicators ment and how it helps us to know right from wrong.

3 -1.4 To understand that Jesus rose from the dead and that we will join him in heaven Scripture: "In my Father's house there are many dwelling places..." (John 14: 2-3) **Indicators** A. Retell the resurrection story. B. Define Ascension. C. List the most holy days of the year (Holy Thursday evening, Good Friday, Holy Saturday, and Easter D. Recognize that Jesus came to bring God's salvation to everyone. E. Describe heaven as a state of being in relationship with God rather than a place. F. G. 3 -1.5 To recognize that the Bible is God's word, written by people who were inspired by the Holy Spirit Scripture: "All Scripture is inspired by God and is useful for teaching, refutation, for correction, and for training in righteousness, so that one who belongs to God may be competent, equipped for every good work." (2 Timothy 3:16-17) **Indicators** A. Describe the two main parts of the Bible, Old Testament and the New Testament. B. Compare and contrast the stories of the Old and New Testament. C. Navigate to a particular book in the Bible. D. Define Sacred Scripture. E. List the four Gospel writers. F. Explain how Jesus gave us the Holy Spirit to guide and inspire us. G. Η. 3 -1.6 To identify the first book of the Old Testament as Genesis and describe how it tells the story of creation Scripture: Creation story (Genesis 1) **Indicators** A. Locate the creation story in the Book of Genesis. B. Identify God as Creator and Protector. C. Articulate the figurative qualities of the creation story. D. Relate the story of a significant biblical figure from Genesis to his/her own life. Recognize that humans and all things were created by God. F. G.

3 –1.7 To comprehend that the New Testament includes stories about the life and teachings of Jesus Christ and the early Church

Scripture: "...Let the children come to me and do not prevent them; for the kingdom of heaven belongs to such as these." (Matthew 19:14)

Indicators

- A. Locate the New Testament in the Bible.
- B. Identify Jesus as a teacher and a healer.
- C. Retell stories regarding the Kingdom of God/ Kingdom of Heaven in the Gospels.
- D.
- E.

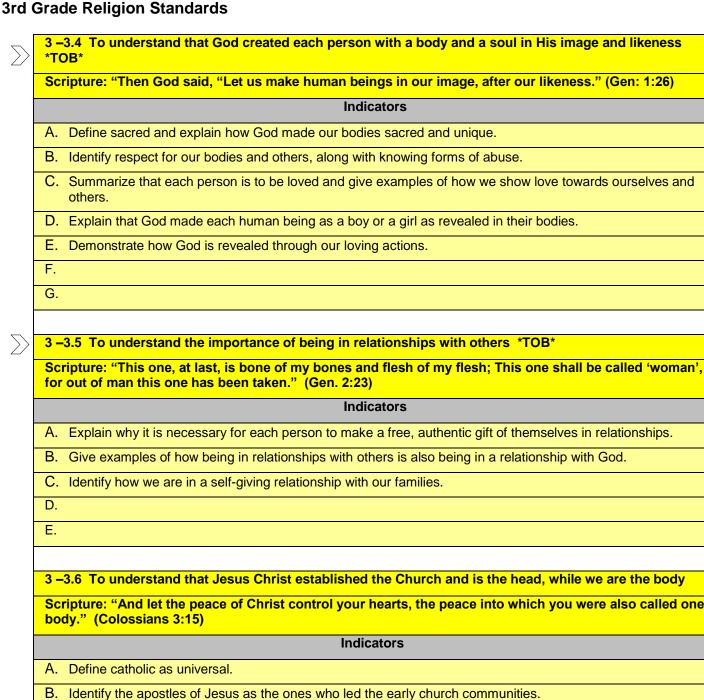
	The Celebration of the	Essential Standard 2: Demonstrate comprehension of the public
	Christian Mystery	worship of the Church by explaining the meaning and celebration of the liturgy and sacraments
\sum	3 –2.1 To summarize Sacrar	l ments of Initiation
	Scripture: "So whoever is in	Christ is a new creation…" (2 Corinthians 5: 17)
		Indicators
	A. List the Sacraments of Init	iationBaptism, Eucharist, and Confirmation.
	B. Define Blessed Sacramen	t.
	C. Explain how these Sacram	nents help us to live the Christian life.
		f each Sacrament and why it is received.
	E.	
	F.	
1		
\supset	3 –2.2 To summarize Sacra	
		baptized, every one of you, in the name of Jesus Christ for the forgiveness ceive the gift of the holy Spirit." (Acts 2:38)
		Indicators
	A. List the Sacraments of He	alingReconciliation and Anointing of the Sick.
	B. Define healing.	
	C. Clarify when and why som	eone needs the Sacrament of Reconciliation.
		someone needs the Sacrament of Anointing of the Sick.
	E.	
	F.	
1		
\sum	3 –2.3 To summarize Sacrar	
		yourselves to this age but be transformed by the renewal of your mind, that will of God, what is good and pleasing and perfect." (Romans 12: 2)
		Indicators
	A. Describe service.	
	B. Define the Sacrament of M	Marriage and explain how it is a Sacrament of Service.
	C. Define the Sacrament of F	loly Orders and explain how it is a Sacrament of Service.
	D.	
	E.	

3 -2.4 To identify sacramentals and Christian symbols Scripture: "I am baptizing you with water.... He will baptize you with the holy Spirit and fire." (Matthew 3:11) Indicators A. Explain how sacramentals help us in our prayer life. B. Give examples of sacramentals and describe how they are used. C. Identify major symbols of the Christian Faith. D. Illustrate symbols of the Holy Spirit (dove, fire, and wind). E. F. 3 -2.5 To understand the major parts and roles of the liturgy Scripture: What God Requires (Psalm 15) Indicators A. Define liturgy, Liturgy of the Word, and Liturgy of the Eucharist. B. Name the parts of the Liturgy of the Word. C. Distinguish and know why readings are taken from the Old Testament and New Testament. D. Describe why it is important to hear God's holy word. E. Know and say the correct responses during liturgy. F. Name the parts of the Liturgy of the Eucharist. G. Relate the Eucharist to the Last Supper. H. Discuss what happens during each part of the Liturgy of the Eucharist. Identify symbols of the Eucharist. Ι. J. List the parts of the Introductory Rite-Sign of the Cross, Lord Have Mercy, Gloria, and Opening Prayer. K. List the parts of the Concluding Rite-final blessing and sending forth. L. Describe the roles of the priest, deacon, lector, ministers of communion, and acolyte during liturgy.

M. Explain the roles that a lay person can do during Mass and what roles are done by an ordained minister.

N. Ο.

Indicators A. Define free will and give examples of how we love, honor, and obey God freely. B. Define grace and explain how it helps us to make good moral choices. C. D. 3 -3.3 To understand what virtues are and how virtues are acquired Scripture: "Finally brothers, whatever is true, whatever is honorable, whatever is just, whatever is pure, whatever is lovely, whatever is gracious, if there is any excellence and if there is anything worthy of praise, think about these things." (Phillippians 4:8) Indicators A. Define virtue and give examples. B. Articulate that we share in Jesus' mission to bring a message of love, justice, and hope. C.	5			
Scripture: "because your faith flourishes ever more, and the love of every one of you for one another grows ever greater." (2 Thessalonians 1:3) Indicators A. Articulate that Jesus sums up the commandments in the law of love. B. Explain the law of love and give examples. C. Define morality and distinguish between being good and doing what is good. D. Participate appropriately in the Circle of Grace program. E. F. 3 –3.2 To understand that God created us as naturally good and gave us free will Scripture: "For you were called for freedom, brothers. But do not use this freedom as an opportunity for the flesh; rather, serve one another through love." (Galatians 5: 13) Indicators A. Define free will and give examples of how we love, honor, and obey God freely. B. Define grace and explain how it helps us to make good moral choices. C. D. 3 –3.3 To understand what virtues are and how virtues are acquired Scripture: "Finally brothers, whatever is true, whatever is honorable, whatever is just, whatever is pure, whatever is lovely, whatever is gracious, if there is any excellence and if there is anything worthy of praise, think about these things." (Philippians 4:8) Indicators A. Define virtue and give examples. B. Articulate that we share in Jesus' mission to bring a message of love, justice, and hope. C.	Life In Christ	Christ through applying the moral teaching of Christ to one's daily		
Indicators A. Articulate that Jesus sums up the commandments in the law of love. B. Explain the law of love and give examples. C. Define morality and distinguish between being good and doing what is good. D. Participate appropriately in the Circle of Grace program. E. F. 3 -3.2 To understand that God created us as naturally good and gave us free will Scripture: "For you were called for freedom, brothers. But do not use this freedom as an opportunity for the flesh; rather, serve one another through love." (Galatians 5: 13) Indicators A. Define free will and give examples of how we love, honor, and obey God freely. B. Define grace and explain how it helps us to make good moral choices. C. D. 3 -3.3 To understand what virtues are and how virtues are acquired Scripture: "Finally brothers, whatever is true, whatever is honorable, whatever is just, whatever is pure, whatever is lovely, whatever is gracious, if there is any excellence and if there is anything worthy of praise, think about these things." (Phillippians 4:8) Indicators A. Define virtue and give examples. B. Articulate that we share in Jesus' mission to bring a message of love, justice, and hope. C.	3 –3.1 To understand that we are called to love ourselves and one another *E*			
A. Articulate that Jesus sums up the commandments in the law of love. B. Explain the law of love and give examples. C. Define morality and distinguish between being good and doing what is good. D. Participate appropriately in the Circle of Grace program. E. F. 3 -3.2 To understand that God created us as naturally good and gave us free will Scripture: "For you were called for freedom, brothers. But do not use this freedom as an opportunity for the flesh; rather, serve one another through love." (Galatians 5: 13) Indicators A. Define free will and give examples of how we love, honor, and obey God freely. B. Define grace and explain how it helps us to make good moral choices. C. D. 3 -3.3 To understand what virtues are and how virtues are acquired Scripture: "Finally brothers, whatever is true, whatever is honorable, whatever is just, whatever is pure, whatever is lovely, whatever is gracious, if there is any excellence and if there is anything worthy of praise, think about these things." (Philippians 4:8) Indicators A. Define virtue and give examples. B. Articulate that we share in Jesus' mission to bring a message of love, justice, and hope. C.				
B. Explain the law of love and give examples. C. Define morality and distinguish between being good and doing what is good. D. Participate appropriately in the Circle of Grace program. E. F. 3 -3.2 To understand that God created us as naturally good and gave us free will Scripture: "For you were called for freedom, brothers. But do not use this freedom as an opportunity for the flesh; rather, serve one another through love." (Galatians 5: 13) Indicators A. Define free will and give examples of how we love, honor, and obey God freely. B. Define grace and explain how it helps us to make good moral choices. C. D. 3 -3.3 To understand what virtues are and how virtues are acquired Scripture: "Finally brothers, whatever is true, whatever is honorable, whatever is just, whatever is pure, whatever is lovely, whatever is gracious, if there is any excellence and if there is anything worthy of praise, think about these things." (Philippians 4:8) Indicators A. Define virtue and give examples. B. Articulate that we share in Jesus' mission to bring a message of love, justice, and hope. C.	Indicators			
C. Define morality and distinguish between being good and doing what is good. D. Participate appropriately in the Circle of Grace program. E. F. 3 -3.2 To understand that God created us as naturally good and gave us free will Scripture: "For you were called for freedom, brothers. But do not use this freedom as an opportunity for the flesh; rather, serve one another through love." (Galatians 5: 13) Indicators A. Define free will and give examples of how we love, honor, and obey God freely. B. Define grace and explain how it helps us to make good moral choices. C. D. 3 -3.3 To understand what virtues are and how virtues are acquired Scripture: "Finally brothers, whatever is true, whatever is honorable, whatever is just, whatever is pure, whatever is lovely, whatever is gracious, if there is any excellence and if there is anything worthy of praise, think about these things." (Philippians 4:8) Indicators A. Define virtue and give examples. B. Articulate that we share in Jesus' mission to bring a message of love, justice, and hope. C.	A. Articulate that Jesus sun	ns up the commandments in the law of love.		
D. Participate appropriately in the Circle of Grace program. E. F. 3 -3.2 To understand that God created us as naturally good and gave us free will Scripture: "For you were called for freedom, brothers. But do not use this freedom as an opportunity for the flesh; rather, serve one another through love." (Galatians 5: 13) Indicators A. Define free will and give examples of how we love, honor, and obey God freely. B. Define grace and explain how it helps us to make good moral choices. C. D. 3 -3.3 To understand what virtues are and how virtues are acquired Scripture: "Finally brothers, whatever is true, whatever is honorable, whatever is just, whatever is pure, whatever is lovely, whatever is gracious, if there is any excellence and if there is anything worthy of praise, think about these things." (Philippians 4:8) Indicators A. Define virtue and give examples. B. Articulate that we share in Jesus' mission to bring a message of love, justice, and hope. C.	B. Explain the law of love a	nd give examples.		
E. F. 3 -3.2 To understand that God created us as naturally good and gave us free will Scripture: "For you were called for freedom, brothers. But do not use this freedom as an opportunity for the flesh; rather, serve one another through love." (Galatians 5: 13) Indicators A. Define free will and give examples of how we love, honor, and obey God freely. B. Define grace and explain how it helps us to make good moral choices. C. D. 3 -3.3 To understand what virtues are and how virtues are acquired Scripture: "Finally brothers, whatever is true, whatever is honorable, whatever is just, whatever is pure, whatever is lovely, whatever is gracious, if there is any excellence and if there is anything worthy of praise, think about these things." (Philippians 4:8) Indicators A. Define virtue and give examples. B. Articulate that we share in Jesus' mission to bring a message of love, justice, and hope. C.	C. Define morality and distin	nguish between being good and doing what is good.		
Scripture: "For you were called for freedom, brothers. But do not use this freedom as an opportunity for the flesh; rather, serve one another through love." (Galatians 5: 13) Indicators A. Define free will and give examples of how we love, honor, and obey God freely. B. Define grace and explain how it helps us to make good moral choices. C. D. 3 –3.3 To understand what virtues are and how virtues are acquired Scripture: "Finally brothers, whatever is true, whatever is honorable, whatever is just, whatever is pure, whatever is lovely, whatever is gracious, if there is any excellence and if there is anything worthy of praise, think about these things." (Philippians 4:8) Indicators A. Define virtue and give examples. B. Articulate that we share in Jesus' mission to bring a message of love, justice, and hope. C.	D. Participate appropriately	D. Participate appropriately in the Circle of Grace program.		
3 -3.2 To understand that God created us as naturally good and gave us free will Scripture: "For you were called for freedom, brothers. But do not use this freedom as an opportunity for the flesh; rather, serve one another through love." (Galatians 5: 13) Indicators A. Define free will and give examples of how we love, honor, and obey God freely. B. Define grace and explain how it helps us to make good moral choices. C. D. 3 -3.3 To understand what virtues are and how virtues are acquired Scripture: "Finally brothers, whatever is true, whatever is honorable, whatever is just, whatever is pure, whatever is lovely, whatever is gracious, if there is any excellence and if there is anything worthy of praise, think about these things." (Philippians 4:8) Indicators A. Define virtue and give examples. B. Articulate that we share in Jesus' mission to bring a message of love, justice, and hope. C.	E.			
Scripture: "For you were called for freedom, brothers. But do not use this freedom as an opportunity for the flesh; rather, serve one another through love." (Galatians 5: 13) Indicators A. Define free will and give examples of how we love, honor, and obey God freely. B. Define grace and explain how it helps us to make good moral choices. C. D. 3 –3.3 To understand what virtues are and how virtues are acquired Scripture: "Finally brothers, whatever is true, whatever is honorable, whatever is just, whatever is pure, whatever is lovely, whatever is gracious, if there is any excellence and if there is anything worthy of praise, think about these things." (Philippians 4:8) Indicators A. Define virtue and give examples. B. Articulate that we share in Jesus' mission to bring a message of love, justice, and hope. C.	F.			
Scripture: "For you were called for freedom, brothers. But do not use this freedom as an opportunity for the flesh; rather, serve one another through love." (Galatians 5: 13) Indicators A. Define free will and give examples of how we love, honor, and obey God freely. B. Define grace and explain how it helps us to make good moral choices. C. D. 3 –3.3 To understand what virtues are and how virtues are acquired Scripture: "Finally brothers, whatever is true, whatever is honorable, whatever is just, whatever is pure, whatever is lovely, whatever is gracious, if there is any excellence and if there is anything worthy of praise, think about these things." (Philippians 4:8) Indicators A. Define virtue and give examples. B. Articulate that we share in Jesus' mission to bring a message of love, justice, and hope. C.				
Indicators A. Define free will and give examples of how we love, honor, and obey God freely. B. Define grace and explain how it helps us to make good moral choices. C. D. 3 -3.3 To understand what virtues are and how virtues are acquired Scripture: "Finally brothers, whatever is true, whatever is honorable, whatever is just, whatever is pure, whatever is lovely, whatever is gracious, if there is any excellence and if there is anything worthy of praise, think about these things." (Phillippians 4:8) Indicators A. Define virtue and give examples. B. Articulate that we share in Jesus' mission to bring a message of love, justice, and hope. C.	3 -3.2 To understand that	God created us as naturally good and gave us free will		
A. Define free will and give examples of how we love, honor, and obey God freely. B. Define grace and explain how it helps us to make good moral choices. C. D. 3 -3.3 To understand what virtues are and how virtues are acquired Scripture: "Finally brothers, whatever is true, whatever is honorable, whatever is just, whatever is pure, whatever is lovely, whatever is gracious, if there is any excellence and if there is anything worthy of praise, think about these things." (Phillippians 4:8) Indicators A. Define virtue and give examples. B. Articulate that we share in Jesus' mission to bring a message of love, justice, and hope. C.	Scripture: "For you were called for freedom, brothers. But do not use this freedom as an opportunity for the flesh; rather, serve one another through love." (Galatians 5: 13)			
B. Define grace and explain how it helps us to make good moral choices. C. D. 3 -3.3 To understand what virtues are and how virtues are acquired Scripture: "Finally brothers, whatever is true, whatever is honorable, whatever is just, whatever is pure, whatever is lovely, whatever is gracious, if there is any excellence and if there is anything worthy of praise, think about these things." (Philippians 4:8) Indicators A. Define virtue and give examples. B. Articulate that we share in Jesus' mission to bring a message of love, justice, and hope. C.	Indicators			
C. D. 3 –3.3 To understand what virtues are and how virtues are acquired Scripture: "Finally brothers, whatever is true, whatever is honorable, whatever is just, whatever is pure, whatever is lovely, whatever is gracious, if there is any excellence and if there is anything worthy of praise, think about these things." (Philippians 4:8) Indicators A. Define virtue and give examples. B. Articulate that we share in Jesus' mission to bring a message of love, justice, and hope. C.	A. Define free will and give	examples of how we love, honor, and obey God freely.		
D. 3 –3.3 To understand what virtues are and how virtues are acquired Scripture: "Finally brothers, whatever is true, whatever is honorable, whatever is just, whatever is pure, whatever is lovely, whatever is gracious, if there is any excellence and if there is anything worthy of praise, think about these things." (Philippians 4:8) Indicators A. Define virtue and give examples. B. Articulate that we share in Jesus' mission to bring a message of love, justice, and hope. C.	B. Define grace and explain	how it helps us to make good moral choices.		
3 –3.3 To understand what virtues are and how virtues are acquired Scripture: "Finally brothers, whatever is true, whatever is honorable, whatever is just, whatever is pure, whatever is lovely, whatever is gracious, if there is any excellence and if there is anything worthy of praise, think about these things." (Philippians 4:8) Indicators A. Define virtue and give examples. B. Articulate that we share in Jesus' mission to bring a message of love, justice, and hope. C.	C.	C.		
Scripture: "Finally brothers, whatever is true, whatever is honorable, whatever is just, whatever is pure, whatever is lovely, whatever is gracious, if there is any excellence and if there is anything worthy of praise, think about these things." (Philippians 4:8) Indicators A. Define virtue and give examples. B. Articulate that we share in Jesus' mission to bring a message of love, justice, and hope. C.	D.			
Scripture: "Finally brothers, whatever is true, whatever is honorable, whatever is just, whatever is pure, whatever is lovely, whatever is gracious, if there is any excellence and if there is anything worthy of praise, think about these things." (Philippians 4:8) Indicators A. Define virtue and give examples. B. Articulate that we share in Jesus' mission to bring a message of love, justice, and hope. C.				
whatever is lovely, whatever is gracious, if there is any excellence and if there is anything worthy of praise, think about these things." (Philippians 4:8) Indicators A. Define virtue and give examples. B. Articulate that we share in Jesus' mission to bring a message of love, justice, and hope. C.	3 –3.3 To understand what	t virtues are and how virtues are acquired		
A. Define virtue and give examples.B. Articulate that we share in Jesus' mission to bring a message of love, justice, and hope.C.	whatever is lovely, whatever	er is gracious, if there is any excellence and if there is anything worthy of		
B. Articulate that we share in Jesus' mission to bring a message of love, justice, and hope. C.		Indicators		
C.	A. Define virtue and give ex	camples.		
	B. Articulate that we share i	in Jesus' mission to bring a message of love, justice, and hope.		
D.	C.			
	D.			



Identify the birthday of the Church as the feast of Pentecost.

D. Understand and participate in the call of the Church to be a sign of unity in the world.

E. F.

	3 –3.7 To understand that our church community includes the pope, bishops, clergy, religious, and lay people
	Scripture: "Offer yourselves as a living sacrifice, holy and pleasing to God, your spiritual worship." (Romans 12:1)
	Indicators
	A. Recognize the pope as the visible head of the Church on earth and the successor of Peter.
	B. Identify the bishops as successors to the Apostles.
	C. Give examples of clergy, religious, and lay people and their role in the Church.
	D.
	E.
>	3 –3.8 To express vocation as a calling to serve God, the Church, and others *E*
	Scripture: "live in a manner worthy of the call you have received, with all humility and gentleness, with patience, bearing with one another through love, striving to preserve the unity of the spirit through the bond of peace." (Ephesians 4:1-3)
	Indicators
	A. Identify the various vocations of the Church (marriage, priesthood, religious life, single life).
	B. Articulate that all people are called to holiness by living their lives close to God.
	C.
	D.
>	3 –3.9 To demonstrate an appreciation for Catholic missionary and evangelization efforts *E*
	Scripture: "Always be ready to give an explanation to anyone who asks you for a reason for your hope." (1 Peter 3:15)
	Indicators
	A. Discuss and give examples of missionary work.
	B. Role play ways in which he/she can be a missionary in his/her own life.
	C. Define evangelization.
	D. Illustrate how he/she would share his/her story of faith with others.
	E.
	F.

3 –3.10 To discover that social justice and stewardship affirm the dignity of the human person Scripture: "...Consider this: whoever sows sparingly will also reap sparingly, and whoever sows bountifully will also reap bountifully. Each must do as already determined, without sadness or compulsion, for God loves a cheerful giver." (2 Corinthians 9:6-7) Indicators A. Define social justice. B. Explain how love is the basis of living a life of justice and give examples of how people can treat others C. Describe stewardship and share ways that people can be stewards of God's creation. D. E. 3 -3.11 To distinguish ways we show love and kindness to others *E* Scripture: "Be merciful just as your Father is merciful." (Luke 6:36) Indicators A. Demonstrate how he/she shows his/her love for God when helping those in need. B. Explain that the Beatitudes show people how to trust God, to forgive, and to have mercy for others. C. Define the Corporal and Spiritual Works of Mercy as ways of showing love for Jesus. D. E.

Essential Standard 4: Demonstrate comprehension of the **Christian Prayer** necessity of an authentic prayer life by developing a personal relationship with the Lord 3 -4.1 To identify different forms of prayer Scripture: "Give to the Lord the glory due his name! Bring gifts, and come before him; bow down to the Lord, splendid in holiness." (1 Chronicles 16: 29) **Indicators** A. Recognize and be able to pray the different types of prayer (praise, petition, thanksgiving, intercession). B. Distinguish the difference between spontaneous prayer and liturgical prayer. C. Define worship. D. Describe how, when, and where we worship God. E. Pray using Lectio Divina. Recognize that prayer is a relationship, and not about feelings and emotions. G. Η. 3-4.2 To describe different expressions of prayer and commit prayers to memory Scripture: "But when you pray, go to your room..." (Matthew 6:6) **Indicators** A. Design a prayer service. B. Define silent prayer and its importance for listening to God within oneself. C. Say prayers from memory: Divine Mercy Chaplet and Apostles' Creed. D. Explain what Adoration of the Blessed Sacrament is and why we do it. E. Develop a deeper understanding of God's words through Lectio Divina. F. G. 3 -4.3 To understand that we pray with the saints and Mary, guided by the Rosary Scripture: "...Blessed is the womb that carried you and the breasts at which you nursed." He replied, "Rather, blessed are those who hear the word of God and observe it." (Luke 11:27-28) **Indicators** A. Describe and name the parts of the Rosary and the mysteries of the Rosary. B. Participate fully in praying the Rosary. Recognize Mary's life as the perfect example of faith and obedience to God. D. Explain that Mary was taken into heaven preserved free from the stain of original sin and all sin. E. Identify saints as prayer models. F.

G.

atholic			
Scripture: "And I will ask the Father, and he will give you another Advocate to be with you always, the Spirit of truthOn that day you will realize that I am in my Father, and you are in me and I in you."			
u."			
3			

E.

4 –1.4 To have an understanding of the Holy Spirit as perfect love and wisdom Scripture: Jesus's Appearance to the Disciples- "Jesus said to them again, 'Peace be with you. As the Father has sent me, so I send you.' ... he breathed on them and said...'Receive the holy Spirit'." (John 20: 21-22) Indicators A. Describe the Holy Spirit as proceeding from both the Father and Son. B. Understand the Holy Spirit as perfect love and wisdom. C. Articulate that the Holy Spirit was present at the moment of creation. D. E. 4 –1.5 To explain the meaning of covenant as God's promise to care for and love His people. Scripture: God's Fidelity to the Promise (Psalm 105:7-11); The Last Supper (Luke 22: 14-20) Indicators A. Define the meaning of covenant. B. Compare and contrast the definitions of promise and covenant. C. List Abraham's Covenant and the Mosaic Covenant as the covenants from Scripture that God made with His D. Identify Jesus as the new and final covenant. E.

F.

E. Recognize Sunday as the Lord's Day.

The Celebration of the Christian Mystery	Essential Standard 2: Demonstrate comprehension of the public worship of the Church by explaining the meaning and celebration of the liturgy and sacraments		
4 –2.1 To summarize the par	ts of the liturgy		
Scripture: Tradition of the Institution of the Lord's Supper (I Corinthians 11:23-26)			
Indicators			
 Define and name the parts Liturgy of the Eucharist, an 	of Liturgy as The Introductory Rites, The Liturgy of the Word, Profession of Faith, and The Concluding Rites.		
 Explain the Liturgy of the E are made present again. 	Eucharist as a part of the Mass in which the life, death, and Resurrection of Christ		
C. Identify the common praye	rs and responses of the congregation.		
D.			
E.			
4 –2.2 To recognize the Jewish feast of Passover was Jesus' last meal with His disciples			
Scripture: "I have eagerly desired to eat this Passover with you before I suffer, for, I tell you, I shall not eat it [again] until there is fulfillment in the Kingdom of God." (Luke 22:15-16)			
	Indicators		
A. Recount the story of the Pa	assover from Exodus.		
B. Explain that every Mass is	a celebration of the Last Supper but Holy Thursday highlights it in a special way.		
C.			
D.			
4 –2.3 To recognize the relat	tionship of the Liturgical calendar with the life of Jesus Christ		
	inted time for everything, and a time for every affair under the		
Scripture: "There is an appo	inted time for everything, and a time for every affair under the		
Scripture: "There is an appo heavens" (Ecclesiastes 3:1	inted time for everything, and a time for every affair under the 1-11) Indicators		
Scripture: "There is an appoheavens" (Ecclesiastes 3:1) A. Describe the elements of the	inted time for everything, and a time for every affair under the 1-11) Indicators		
Scripture: "There is an appoheavens" (Ecclesiastes 3:1 A. Describe the elements of the B. Identify the major liturgical	inted time for everything, and a time for every affair under the 1-11) Indicators he Liturgical Calendar.		

F. G.

	2.4 To identify all the liturgical roles of the participants
Sc	ripture: "There are different kinds of spiritual gifts, but the same Spirit." (1 Corinthians 12:4)
	Indicators
A.	Define acolyte (server).
B.	Analyze roles of all liturgical ministers, including priest, deacon, acolytes and servers, lectors, music ministers, Extraordinary Ministers of Holy Communion, and the congregation.
C.	
D.	
4 –	2.5 To recognize the parts of the Rite of Penance/Reconciliation
	ripture: "Then I declared my sin to you; my guilt I did not hide. I said, "I confess my transgressions to Lord," and you took away the guilt of my sins." (Psalm 32:5)
	Indicators
A.	Report the essential components of the Sacrament of Penance/Reconciliation.
B.	Review the process of Penance and Reconciliation with an examination of conscience and act of contrition.
C.	Compare and contrast "saying sorry" and the act of penance.
D.	
E.	
4 –	2.6 To comprehend what "Sacrament" means
on	ripture: "one body, and one Spirit, as you were also called to the one hope of your call; one Lord, e faith, one baptism; one God and Father of all, who is over all and through all and in all." ohesians 4:4-6)
	Indicators
A.	State what a Sacrament is and what the word means.
B.	Explain the difference between a Sacrament and a sacramental.

D. E.

C. Identify the sacramental signs for all the Sacraments.

4 –2.7 To recognize that the Church welcomes members through baptism of infants and through the Rite of Christian Initiation for Adults

Scripture: "Repent and be baptized, every one of you... For the promise is made to you and to your children and to all those far off, whomever the Lord our God will call." (Acts 2:38-39)

Indicators

- A. Describe Sacraments of Initiation: Baptism, Eucharist, and Confirmation.
- B. Demonstrate an understanding that the Eucharist is the source and summit of Christian life.
- C. Relate Baptism as becoming a member of the Church as birth/adoption is to becoming part of a family.
- D. Show responsibility as a member of our Catholic family.
- E.
- F.

Life In Christ	Essential Standard 3: Demonstrate comprehension of our life in		
	Christ through applying the moral teaching of Christ to one's daily life		
4 –3.1 To recognize the free will	t God has created each human being with a body and a soul, having intellect and		
Scripture: Human Disol	bedience (Genesis 3:1-24)		
	Indicators		
A. Define conscience ar	nd understand the consequences of personal choices.		
B. Utilize the tools of examination of conscience.			
C.			
D.			
4 –3.2 To discover the	personal aspect of the Sacrament of Reconciliation as a Sacrament of Healing		
Scripture: "If we acknowledge our sins, he is faithful and just and will forgive our sins and cleans us from every wrongdoing" (I John 1:8)			
ac nome every mengue	Indicators		
A. Distinguish mortal sir	n from venial sin for sacramental participation.		
B. Compare and contrast the meaning of saying "I'm sorry" vs. repairing the hurt.			
C. Recognize that the S	acrament of Reconciliation is a journey of conversion.		
D.			
E.			
4 –3.3 To identify the C	orporal and Spiritual Works of Mercy *E*		
Scripture: The Judgmen	nt of the Nations (Matthew 25:31-46)		
	Indicators		
A. List the Corporal and	Spiritual Works of Mercy.		
B. Discuss the personal	actions one must take to perform Corporal Works of Mercy.		
C. Compare and contras	st how these works affect their lives internally and externally.		
D.			

	4 –3.4 To describe the development of moral conscience
	Scripture: "Then, too, heed your own heart's counsel; for there is nothing you can depend on more." (Sirach 37:13)
	Indicators
	A. Define the virtues of faith, hope, and love as holy habits that guide us to live good lives.
•	B. Understand and explain that God gave the Ten Commandments as a guide to how we are to treat others with respect and dignity.
	C. Develop the idea that our conscience and free choices either turn us toward God or move us away from God.
	D. Participate appropriately in the Circle of Grace Program.
	E.
•	F.
>>	4 –3.5 To recognize that God created human beings in His likeness as intrinsically good *TOB*
	Scripture: "God created mankind in his image; in the image of God He created them; male and female he created them." (Gen: 1:27)
İ	Indicators
	A. Explain that God created human beings different from animals because humans can think, choose, have the ability to love, and are made in God's image.
	B. Recognize that God created men and women equal in dignity and made them to complement each other.
•	C.
	D.
_	
$\geq >$	4 –3.6 To classify modesty as God's gift to us that should be treated as sacred (sacramental) *TOB*
•	Scripture: "In contrast, the fruit of the Spirit is love, joy, peace, patience, kindness, generosity, faithfulness, gentleness, self-control. Against such there is no law." (Gal: 5:22-23)
İ	Indicators
	A. Explain why human beings are to be loved, not treated as objects.
	B. Identify immodesty and not taking care of one's body as a misuse of God's gift.
	C.
	D.
$\geq >$	4 –3.7 To determine that broken relationships caused by Original Sin are part of our human condition *TOB*
	Scripture: "Behold, I was born in guilt, in sin my mother conceived me." (Ps. 51:7)
	Indicators
	A. Identify that broken relationships are between human and God, human and nature, human and other humans, and within one's self.
	B. Establish heaven as a perfect relationship of free, total self-giving between human beings and God.
	C.
	D.

Chri	istian Prayer	Essential Standards 4: Demonstrate comprehension of the		
Cilli	istian Prayer	necessity of an authentic prayer life by developing a personal		
		relationship with the Lord		
4 –4.	4 –4.1 To identify forms of Catholic prayers			
	Scripture: "First of all, then, I ask that supplications, prayers, petitions, and thanksgivings be offered for everyone" (I Timothy 2:1)			
		Indicators		
А. С	Demonstrate the forms o	of prayer: Adoration/ blessing, praise, thanksgiving, and intercession/petition.		
B. E	xplain the difference be	tween meditative prayer and contemplative prayer.		
C. Id	dentify the importance o	f silent prayer.		
D. P	Pray using Lectio Divina.			
E.				
F.				
4 –4.	2 To recognize the Ro	osary as a Catholic tradition of prayer		
	Scripture: Mary Visits Elizabeth - "Most blessed are you among women, and blessed is the fruit of your womb." (Luke 1:39-45)			
	Indicators			
A. R	Recall how to pray the R	osary.		
	dentify the mysteries of the Blessed Mother.	the Rosary as the meditations on different events in the lives of Christ and his		
C. D	Demonstrate how to use	the Rosary as a special prayer that helps us imitate the lives of Jesus and Mary.		
D.	D.			
E.				
4 –4.:	3 To recognize prayer	as the primary way we deepen our Catholic faith		
Scrip	oture: "With all prayer	and supplication, pray at every opportunity in the Spirit…" (Ephesians 6:18)		
		Indicators		
A. P	Participate in prayer as a	means of deepening knowledge of God and God's love.		
B. Ir	ndicate that the act of fo	rgiveness as Catholics helps us imitate the actions of Jesus and Mary.		
C. A	Articulate ways in which	God shows love and faithfulness to him/her through their own story.		
D. E	xpress a deeper unders	standing of God's words through Lectio Divina.		
E.				
F.				

Profession of Faith	Essential Standard 1: Demonstrate comprehension of the Catholic faith through explanation of the Creed
5 –1.1 To understand, recog Scripture	gnize, and articulate salvation history as it has been revealed through Sacred
Scripture: John the Baptist'	's Testimony to Jesus (John 1:29-34)
	Indicators
A. Describe how salvation h	nistory began with God's Revelation in the Old Testament.
B. Express that through the	Paschal Mystery Jesus saves us from sin and gives us eternal life.
C. Identify the Incarnation a	as the central event of our faith.
D. Summarize the relations	hip between the Paschal Mystery and the seven Sacraments.
E.	
F.	
5 –1.2 To understand that	the Church teaches that Jesus is truly God and truly man
Scripture: "Behold, you wi (Luke 1:31)	Il conceive in your womb and bear a son, and you shall name him Jesus."
	Indicators
A. Describe the belief that J	Jesus is "true God and true man" as stated in the Nicene Creed.
B. Locate Scripture passag	es that reveal Jesus as "true God and true man."
C.	
D.	
	a tha Mathan at Oad and the Mathan of the Chunch
5 –1.3 To recognize Mary a	as the Mother of God and the Mother of the Church
	as the Mother of God and the Mother of the Church are you among women, and blessed is the fruit of your womb." (Luke 1:42)
	re you among women, and blessed is the fruit of your womb." (Luke 1:42) Indicators
Scripture: "Most blessed a	Indicators salvation history.
A. Describe Mary's role in s B. Recognize Mary as a mo	Indicators salvation history.
A. Describe Mary's role in s B. Recognize Mary as a mo	Indicators calvation history. odel of holiness.

	1.4 To understand that we are the Church, called to be one holy, catholic, and apostolic people
	ripture: "There is one body, one Spirit…one Lord, one faith, one baptism, and one God and Father all." (Ephesians 4:4-6
	Indicators
A.	Define the Church as universal.
B.	Explain the roles and foundation of the hierarchy of church leaderspope, cardinals, bishops, and priests
C.	Discuss the gospels and stories of Jesus so as to imitate Him in daily life.
D.	Indicate that the Catholic Church is open to all people.
E.	Articulate that we are called to be disciples to share the Good News with others.
F.	
G.	
5 –	1.5 To understand that the Trinity is the mystery of three persons in one God
	ripture: "The grace of the Lord Jesus Christ and the love of God and the fellowship of the Holy Sp with all of you." (2 Corinthians 13:13)
	Indicators
Α.	Identify and explain God as Father, Son, and Holy Spirit.
	Identify each reference to the Trinity in the Nicene Creed.
C.	
D.	
	1.6 To recognize the Beatitudes as Jesus's guide to living as his disciples
Sci	ripture: The Beatitudes (Matthew 5:3-12)
	lu d'actour
	Indicators
Α.	Locate the Beatitudes in Scripture and place them within the context of the Sermon on the Mount.
A. B.	
В.	Locate the Beatitudes in Scripture and place them within the context of the Sermon on the Mount.
В.	Locate the Beatitudes in Scripture and place them within the context of the Sermon on the Mount. Explain that living the Beatitudes is how we find true joy.

The Celebration of the Christian Mystery

Essential Standard 2: Demonstrate comprehension of the public worship of the Church by explaining the meaning and celebration of the liturgy and sacraments

5 –2.1 To understand that the sacraments are the sign of God's life and through participation in these sacraments we receive sanctifying grace

Scripture: "They devoted themselves to the teachings of the apostles and to the communal life, to the breaking of the bread and to the prayers." (Acts 2:42)

Indicators

- A. Connect that participation in the sacraments strengthens faith and makes people holy.
- B. Identify the categories of Sacraments as Initiation, Healing, and Service (vocation).
- C. List the Sacraments of Initiation as Baptism, Eucharist, and Confirmation.
- D. List the Sacraments of Healing as Reconciliation and Anointing of the Sick.
- E. List the Sacraments of Service as Matrimony and Holy Orders.

F.



5 -2.2 To understand the structure of the Mass

Scripture: "While they were eating, Jesus took bread, said the blessing, broke it, and giving it to his disciples said, "Take and eat: this is my body."" (Matthew 26:26)

Indicators

- A. Name the Mass as the perfect sacrifice of Christ and the central prayer of the Church.
- B. Separate the different parts of the Mass--Liturgy of the Word and Liturgy of the Eucharist.
- C. Explain the meaning of the rites (the penitential rite, the communion rite, etc.) and postures used at Mass.
- D. Identify the roles of the ministers at Mass--lectors, servers, song leaders.
- E. Label the sacred objects and space (the altar, the ambo, the tabernacle) used during the Mass.

F.

5 –2.3 To understand and celebrate the liturgical rites of the Church

Scripture: "Each year his parents went to Jerusalem for the feast of Passover, and when he was twelve years old, they went up according to festival custom." (Luke 2:41-42)

Indicators

- A. Arrange the different seasons of the Liturgical Calendar (Advent, Christmas, Lent, Ordinary Time, etc.)
- B. Name the liturgical solemnities of the Church year (such as Christ the King, the Assumption, the Immaculate Conception).
- C. Identify symbols and rituals of the liturgical rites (for example, during Lent-Liturgical Season the Stations of the Cross- Liturgical Rite).
- D. Articulate the connection between the old covenant (Jewish tradition-sacrificial offerings to God) with the new covenant (Christian tradition sacrifice of Jesus) in the Eucharistic Liturgy.
- Ε.

F.

Grade Religion Standards			
	Life in Christ	Essential Standard 3: Demonstrate comprehension of our life in Christ through applying the moral teaching of Christ to one's daily life	
>	5 –3.1 To recognize that each *TOB*	th person is a unique individual created in the image and likeness of God	
	Scripture: "Before I formed you in the womb I knew you, before you were born I dedicated you" (Jeremiah 1:5)		
		Indicators	
	A. Retell the story of Adam a	nd Eve.	
	B. Express the broken relation	nship between God and humans caused by original sin.	
	C. Articulate that human bein	gs are the most special (selected, designated, personal) of all creation.	
	D. Explain that, because we a people should be treated w	are created in the image and likeness of God, we should understand that all with dignity and respect.	
	E. Participate appropriately in	the Circle of Grace program.	
	F.		
G.			
>	5 –3.2 To understand the physical parts of the male and female bodies, as it relates to their own gender *TOB*		
	Scripture: "God created mankind in his image; in the image of God he created them; male and female he created them." (Genesis 1:27-28)		
	Indicators		
	A. Explain that God created r	men and women equal in dignity and made them to complement each other.	
	B.		
	C.		
>	*TOB* and *E*	namics of relationships within the domestic Church and Social groups	
	Scripture: "For this reason a man shall leave [his] father and [his] mother and be joined to his wife, and the two shall become one flesh." (Eph. 5:31)		
	Indicators		
	A. Recognize that communic	ating your emotions with others is important in building relationships.	
	B. State the importance of log relationships.	yalty, forgiveness, selflessness, patience, vulnerability, and communication in all	
	C.		
	D.		

5 –3.4 *TOB	To understand the dynamics of an exclusive relationship with a person that will lead to marriage
	ture: "each one of you should love his wife as himself, and the wife should respect her husband." 5:32 – 33)
	Indicators
A. D	iscuss that God is part of every marriage.
B. E	xplain the sacredness of marriage.
C. D	evelop an understanding of marriage as a covenant.
D. L	st the sacramental aspects of marriage.
E.	
F.	
5 –3.	To understand the meaning of discipleship *E*
Scripture: "The harvest is abundant but the laborers are few; so ask the master of the harvest out laborers for his harvest." (Luke 10:2)	
	Indicators
A. L	ocate examples of discipleship in gospel stories.
B. C	ommunicate ways they can imitate the disciples in Scripture.
C.	
D.	
5 –3.0	To understand that to imitate Christ we must recognize the call to serve rather than be served *E*
anoth	ture: "If I, therefore, the master and teacher, have washed your feet, you ought to wash one ter's feet. I have given you a model to follow, so that as I have done for you, you should also do." a 13:14-15)
	Indicators
A. R	ecognize the story of Jesus washing his Apostles' feet as an example of service.
B. E	xpress how he/she follows Jesus in his/her own life.
C. A	rticulate the Holy Spirit's role as a guide in living a life of discipleship.
D.	
F	



5 –3.7 To apply social justice and stewardship principles as they answer the call to serve and to respect the dignity of others *E*

Scripture: "Then the king will say to those on his right, 'Come, you who are blessed by my Father. Inherit the kingdom prepared for you from the foundation of the world." (Matthew 25:34)

Indicators

- A. Support evidence that the poor, lonely, and the suffering are all part of the Body of Christ.
- B. Explain that stewardship includes sharing gifts and talents to meet the needs of others.
- C. Participate appropriately in opportunities for outreach ministries.

D.

E.

5 –3.8 To understand that we are called to be a sign of unity through the knowledge of and cooperation with different faith traditions

Scripture: "I pray not only for them, but also for those who will believe in me through their word, so that they may all be one, as you, Father, are in me and I in you, that they also may be in us, that the world may believe that you sent me." (John 17:20-21)

Indicators

- A. Articulate that there are many religions but only one that contains the fullness of truth.
- B. Connect the story of the Jewish people to its significance in the formation of the new covenant.
- C. Demonstrate an awareness of and respect for other religions (e.g. Hindu, Buddhism, Muslim).

D.

E.

5 - 3.9 To understand that the Catholic Church is entrusted with the mission of Jesus Christ

Scripture: "But you will receive power when the holy Spirit comes upon you, and you will be my witnesses in Jerusalem, throughout Judea and Samaria, and to the ends of the earth." (Acts 1:8)

Indicators

- A. Outline the history of the early Church (Pentecost, Paul's travels, early persecution, etc.) as it carried out the mission of Jesus.
- B. Relate the mission that Jesus gave to the Apostles as the same mission we have today in the Church.
- C. Emphasize that every Catholic has a unique role to carry out the mission of Jesus.

D.

E.

5 –3.10 To understand that through Baptism we become a member of the Communion of Saints		
Scripture: "Amen, amen, I say to you, no one can enter the kingdom of God without being born of water and Spirit." (John 3:5)		
Indicators		
A. Define the Communion of Saints as the saints in heaven, the souls in Purgatory, and the believers on earth.		
B. Explain that we are all called to be saints.		
C. Recognize that during the Eucharistic liturgy the entire Communion of Saints is united to praise God.		
D.		
E.		
5 –3.11 To identify the hierarchy of the Church		
Scripture: "And so I say to you, you are Peter, and upon this rock I will build my church, and the gates of the netherworld shall not prevail against it." (Matthew 16:18)		
Indicators		
A. Name Peter as the first of the apostles and head of the early Christian community.		
B. Identify the current pope as the current head of the universal Church.		
C. Name the head of a diocese as bishop/archbishop.		
D. Recognize that the sacrament of Holy Orders ordains men to the roles of the hierarchy of the Church.		
E.		
F.		
5 –3.12 To understand that the Church is exemplified through parish life		
Scripture: "Every day they devoted themselves to meeting together in the temple area and to breaking bread in their homes. They ate their meals with exultation and sincerity of heart, praising God and enjoying favor with all people. And every day the Lord added to their number those who were being saved." (Acts 2:46-47)		
Indicators		
A. Develop a deeper understanding of stewardship.		
B. Explain that members of the parish come together as the Body of Christ to celebrate the liturgy.		
C. Adopt the understanding that the members of the parish participate in ministries that involve both liturgical and administrative roles that support parish life.		
D. Communicate ways to express and celebrate the cultural diversity of the parish.		
E. Describe other cultural celebrations and traditions that are also Catholic.		
F.		
G.		

5 –3.13 To recognize that as Catholics we are part of a larger faith family that includes all Christians		
Scripture: "I urge you to live in a manner worthy of the call you have received, with all humility and gentleness, with patience, bearing one another through love, striving to preserve the unity of spirit through the bond of peace." (Ephesians 4:1-3)		
Indicators		
A. Participate in outreach programs with other local faith communities.		
B. Share in prayer opportunities with other local faith communities.		
C.		
D.		
E.		

Christian Prayer	Essential Standards 4: Demonstrate comprehension of the		
	necessity of an authentic prayer life by developing a personal		
	relationship with the Lord		
5 -4.1 To know and part	icipate in the Catholic tradition of prayer		
Scripture: "He was praying in a certain place, and when he had finished, one of his disciples said to him, "Lord, teach us to pray just as John taught his disciples."" (Luke 11:1)			
	Indicators		
A. Participate in the Euch	naristic liturgy with common responses, acclamations, and prayers.		
B. Recite common tradition	onal prayers from memory (the Lord's Prayer, the Glory Be, and the Hail Mary).		
C. Describe that daily pra	yer is needed to strengthen the relationship with God.		
D. Create a prayer for ea	ch form (praise, blessing, thanksgiving) and the reasons for each form of prayer.		
E. Compose spontaneous prayer.F. Define and participate in meditative prayer.G. Develop a deeper understanding of God's word through Lectio Divina.H.			
		I.	
		5 -4.2 To know and part	icipate in ritual prayers throughout the liturgical calendar
Scripture: "there was	a feast of the Jews, and Jesus went up to Jerusalem." (John 5:1)		
Indicators			
A. Pray the Stations of the Cross.			
B. Participate in the rosa	ry in both leadership and responsorial roles.		
C. Identify and participate	e in different blessing prayers (Advent wreath, blessing throats, etc).		
D.			
E.			

Destruction of Feld		
Profession of Faith	Essential Standard 1: Demonstrate comprehension of the Cath faith through explanation of the Creed	
6 11 To understand the o		
6 –1.1 To understand the actions of the Trinitarian God as revealed in Scripture Scripture: "After Jesus was baptized, he came up from the water and behold, the heavens were open [for him], and he saw the Spirit of God descending as a dove [and] coming upon Him. And a voice fr the heavens, saying, "This is My beloved Son, with whom I am well-pleased."" (Matthew 3:16-17)		
A. Define monotheism and i	A. Define monotheism and its connection to the Jewish and Christian understanding of God.	
B. Define revelation and inspiration.		
C.		
D.		
	logy of the Old Testament leading to the life of Jesus	
	essary that the Messiah should to suffer these things and enter into his ith Moses and all the prophets, he interpreted to them what referred to hid:4:26-27)	
	Indicators	
A. Identify the role of the par	triarchs and matriarchs.	
B. Describe the events of th	e book of Exodus.	
C. Describe the role of judge	es, kings, and prophets.	
D. Connect the role of women	en in the Old Testament with the role of Mary.	
E. Recognize the first elever	n chapters of Genesis teach truth about creation and sin rather than historical fa	
F. Explain how the conques	t of Canaan was the fulfillment of the Promised Land given to Abraham.	
come from the house of [
H. Identify Abraham, Isaac,	Jacob, Joseph, Moses, David, and Elijah and explain their connection to Jesus	
I.		
J.		
6 –1.3 To know the structu	re of the Old Testament	
Scripture: "Then Moses sai	id, 'If they will not listen to Moses and the prophets, neither will they be	
	uld rise from the dead." (Luke 16:31)	
A Define	Indicators	
	its role in the development of the Old Testament.	
Prophets).	the Old Testament in their proper categories (Pentateuch, Historical, Wisdom, a	
C. Identify the genres of stor	ries within the Old Testament (legends, creation stories, laws, prophecies, song	
D.		

$\overline{}$			
6 –1.4 To understand God's relationship with his people is revealed in creation and human experience.			
	Scripture: "God also said: See, I give you every seed-bearing plant on all the earth and every tree that has seed-bearing fruit on it to be your food; and to all the wild animals, all the birds of the air, and all the living creatures that crawl on the earth, I give all the green plants for food." (Genesis 1: 29-30) Indicators		
	A. Describe God as Creator and relate the Biblical stories of creation.		
	B. Describe God's love regardless of sinfulness.		
	C. Describe God's covenants established in Scripture.		
	D.		

End note:

E.

An understanding of the Old Testament prefigurements of Christ is crucial to understanding the fulfillment of those prefigurements in the New Testament as defined in the Creed.

The Celebration of the Christian Mystery

Essential Standard 2: Demonstrate comprehension of the public worship of the Church by explaining the meaning and celebration of the liturgy and sacraments

6 -2.1 To describe connections between liturgical celebrations and Jewish rituals

Scripture: "On the first day of the Feast of Unleavened Bread, when they sacrificed the Passover lamb, his disciples said to him, "Where do you want us to go and prepare for you to eat the Passover?" He sent two of his disciples and said to them, "Go into the city and a man will meeet you, carrying a jar of water. Follow him. Wherever he enters, say to the master of the house, "The Teacher says, where is my guest room where I may eat the Passover with my disciples? ..." (Mark 14: 12-16)

Indicators

- A. Summarize the stories of Passover and Exodus.
- B. Compare Jewish Passover and the celebration of the Eucharist.
- C. Relate Old Testament stories of God's love and mercy to the Sacrament of Reconciliation.
- D. Recognize the symbolic similarities of anointing in the Old Testament and the Sacraments.
- E. Define "Messiah" and "Christ" as anointed one.
- F.
- G.

$\rangle\rangle$

6 -2.2 To understand sacraments as outward signs, instituted by Christ, to give grace

Scripture: "While they were eating, Jesus took bread, said the blessings, broke it, and giving it to his discplies said, "Take and eat; this is my body." Then he took a cup, gave thanks, and gave it to them, saying, "Drink from it, all of you, for this is my blood of the covenant, which will be shed on behalf of many for the forgiveness of sins." (Mathew 26: 26-28)

Indicators

- A. Define grace.
- B. Describe how the sacraments provide us with the gift of God's grace.
- C. Connect the Sacraments of Baptism, Eucharist, and Reconciliation to the scriptural roots and the ministry of Jesus.
- D.
- E.



6 -2.3 To understand the liturgical season

Scripture: "There is an appointed time for everything, and a time for every affair under the heavens. A time to weep, and a time to laugh; a time to mourn, and a time to dance." (Ecclesiastes 3: 1,4)

Indicators

- A. Relate the liturgical seasons to the life of Christ.
- B. Connect Sunday Scripture selections with the particular liturgical season.
- C. Identify all the seasons of the liturgical year and when they occur in the calendar year.
- D. Identify Holy Days of Obligation throughout the year.
- E.
- F.

6th

h Grade Religion Standards			
	Life in Christ	Essential Standard 3: Demonstrate comprehension of our life in Christ through applying the moral teaching of the Church to one's daily life	
>	6 –3.1 To develop a moral co	onscience informed by Church teaching	
/	Scripture: "Do not think that I have come to abolish the law or the prophets. I have come not to abolish but to fulfill. Amen, I say to you, until heaven and earth pass away, not the smallest letter or the smallest part of a letter will pass from the law, until all things have taken place." (Matthew 5: 17-18)		
		Indicators	
	A. Define conscience. (CCC	1776)	
•	B. Distinguish between venia	ll and mortal sin; omission, commission, and effects.	
	C. Identify the components of	f mortal sin.	
	D. Recognize that intentional sin.	ly missing a Mass of obligation (Sundays and Holy Days of Obligation) is a mortal	
	E. Recite the Ten Command	ments and propose real life applications.	
	F. State elements of a morall	ly good act: object, intention, circumstances.	
G. Evaluate which parts of the Sacrament of Reconciliation directly help form our conscience.			
H. Participate appropriately in Circle of Grace Program.			
	I.		
	J.		
	6 –3.2 To cultivate a reveren	ce for all life, as indicated by the Old Testament Scriptures *TOB*	
	Scripture: "Indeed for your own lifeblood I will demand an accounting: from every animal I will demand it, and from a human being, each one for the blood of another, I will demand an accounting for human life. Anyone who sheds the blood of a human being, by a human being shall that one's blood be shed; For in the image of God have human beings been made." (Genesis 9: 5-6)		
		Indicators	
	A. Recite stories from Old Te	estament Scripture that show God's reverence for life.	
•	B. Recognize that humans ar	re made in the image and likeness of God. *TOB*	
	C. State how and why human life is the object of respect from conception until natural death.		
	D. Define the family as the do	omestic church.	
	E. Connect stewardship with	respect for God's creation.	
	F. Show how we are called to	o speak out against injustice and suffering for the common good of society.	
	G. Distinguish the differences	between promises, oaths, and contracts with covenants in the Old Testament.	
	H. Explain why self-respect is fundamental for respect of others. *TOB*		
- 1			

I. J.

6 -3.3 To understand that Christian discipleship is an essential part of being a Catholic *E* Scripture: "I give you a new commandment: love one another. As I have loved you, so you also should love one another. This is how all will know that you are my disciples, if you have love for one another." (John 13: 34-35) Indicators A. Make connections to Old Testament prophecies and Christian evangelization. B. Identify love and service to all as essential to living the Christian life. C. Define Christian living as integrating Jesus' teaching into our daily choices. D. Identify how the universal call to holiness includes a call to missionary discipleship. E. Explain how each vocation (single, married, religious, priesthood) helps us live out our baptismal call. F. G. 6 -3.4 To understand that evangelization is an essential part of living as a Catholic *E* Scripture: "Then Jesus approached and said to them, "All power in heaven and on earth has been given to me. Go, therefore, and make disciples of all nations, baptizing them in the name of the Father, and of the Son, and of the holy Spirit, teaching them to observe all that I have commanded you. And behold, I am with you always, until the end of the age." (Matthew 28: 18-20) **Indicators** A. Define evangelization and mission. B. Identify that the role of the Old Testament prophets is as evangelizers to Israel. C. Identify how their parish community and/or families are involved in the work of evangelization. D. E. 6 -3.5 To understand that stewardship is an essential part of living as a Catholic Scripture: "As each one has received a gift, use it to serve one another as good stewards of God's varied grace." (1 Peter 4: 10) **Indicators** A. Define stewardship and identify its three types (time, talent, treasure). B. Identify that we are called to be stewards of all God's creation. C. Explain how we are called to foster world peace, human rights, sacredness of life, and alleviation of world

83

hunger.

F. G.

D. Identify ways we can participate in stewardship.

Identify ways our parishes and /or families participate in stewardship.

Christian Prayer	Essential Standards 4: Demonstrate comprehension of the	
	necessity of an authentic prayer life by developing a personal	
	relationship with the Lord	
6 –4.1 To understand pra	-4.1 To understand prayer as the means to build relationship with God	
opened to you. For every	, ask and you will receive; seek and you will find; knock and the door will be yone who asks, receives; and the one who seeks, finds; and to the one who opened" (Luke 11: 9-13)	
Indicators		
A. Explain how prayer kee	eps us connected with God.	
B. Recognize that Jesus	gave us the Lord's Prayer to summarize His teaching.	
C. Understand that the Ma	ass is the ultimate prayer of Catholics.	
D. Develop a discipline of	personal prayer.	
E. Identify Mary's "fiat"/"ye	es" as our model of humility and faith to deepen our relationship with God.	
F.		
G.		
6 -4.2 To understand dif	ferent forms of prayer	
Scripture: "This is how y	ou are to pray:" (Matthew 6: 9 – 13)	
	Indicators	
A. Compose four types of prayer: adoration, contrition, intercession/petition, and thanksgiving.		
B. Identify Old Testament prayer found in Wisdom literature of the Old Testament.		
C. Practice a variety of devotional prayers: rosary, benediction, chaplet, novena, Lectio Divina, Stations Cross, Examen, etc.		
D. Compare and contrast personal prayer and communal prayer.		
E.		
F.		
	ne Holy Spirit, living within us, teaches us to pray	
Scripture: "In the same way, the Spirit too comes to the aid of our weakness; for we do not know how to pray as we ought, but the Spirit itself intercedes with inexpressible groanings. And the one who searches hearts knows what is the intention of the Spirit, because it intercedes for the holy ones according to God's will." (Romans 8: 26-27) Indicators		
5	/ Spirit works within us to do the work of evangelization.	
B. Articulate how the Holy	, apin name and to to to the front of ortally on Edition	
C. Recite the Prayer to th	· · · · · · · · · · · · · · · · · · ·	
	· · · · · · · · · · · · · · · · · · ·	

Profession of Faith Essential Standard 1: Demonstrate comprehension of the Catholic faith through explanation of the Creed 7 –1.1 To understand the Triune God revealed through Scripture and Tradition (Revelation) Scripture: "In the beginning was the Word, and the Word was with God, and the Word was God..." (John 1:1-3) Indicators A. Recognize that God is knowable through faith and reason. B. Describe how God the Father chose to send Jesus to us for our salvation. C. Identify Jesus as the Word of God. D. Define and understand the concept of Trinity as three, distinct persons in one God. E. Define and describe Divine Revelation as the work of God (what He wants us to know about Himself). F. G. 7 –1.2 To know how the New Testament teaches about the life of Jesus Scripture: "I will put enmity between you and the woman, and between your offspring and hers; They will strike your head, while you strike at their heel." (Genesis 3: 15) Indicators A. Recognize that Jesus' Incarnation is the fulfillment of the protoevangelium/promise of salvation made to Adam and Eve. B. Identify each gospel author's audience, historical context, and literary form. C. Compare/Contrast the infancy narratives in the Gospels of Matthew and Luke. D. Examine the public ministry of Jesus in the New Testament (parables, miracles, prophecies, and "I AM" statements). E. Define the Paschal Mystery as Jesus' Passion, Crucifixion, Resurrection, and Ascension and locate them in the gospels. F. Recognize that Jesus dying and descending into the "realm of the death" conquered death and evil. G. Recognize that, at death, the soul is separated from the body. H. Recognize that Jesus' Ascension into heaven marks the entrance of humanity into heaven. Identify the Communion of Saints as the Church Militant, Church Suffering, and Church Triumphant. J. Describe Heaven, Hell, and Purgatory in connection to the four last things (Death, Judgement, Heaven, Hell) K.

L.

The Celebration of the Christian Mystery

Essential Standard 2: Demonstrate comprehension of the public worship of the Church by explaining the meaning and celebration of the liturgy and sacraments



7 –2.1 To understand the sacramental life as the primary means of salvation

Scripture: "Jesus answered, "Amen, amen, I say to you, no one can enter the kingdom of God without being born of water and Spirit." (John 3: 5)

Indicators

- A. Define sacrament and its essential parts (form, matter, minister).
- B. Distinguish between salvific/sanctifying grace and actual/active grace.
- C. Understand sanctifying grace can be lost through mortal sin, and restored through the Sacrament of Reconciliation.
- D. Understand liturgy as the rites and rituals that make up the sacraments.
- E.
- F.



7 –2.2 To understand the Sacraments of Initiation (Baptism, Holy Eucharist, and Confirmation) as those that give us new life, nourish, and strengthen us as we are joined to the Christian community Scripture: "Go, therefore, and make disciples of all nations, baptizing them in the name of the Father, and of the Son, and of the holy Spirit, teaching them to observe all that I have commanded you." (Matthew 28:19-20)

Indicators

- A. Identify the form, matter, and minister of Baptism.
- B. Describe the liturgy of Baptism.
- C. Identify the scriptural foundations of Baptism.
- D. Explain the effects of Baptism on the soul.
- E. Recognize that Baptism instills the supernatural virtue of Faith and removes the stain of original sin and incorporates us into the living body of Christ.
- F. Identify the form, matter, and minister of the Holy Eucharist.
- G. Describe the Mass as the Liturgy of the Eucharist and the Liturgy of the Word.
- H. Identify the scriptural foundations of the Eucharist.
- I. Describe the sacrifice of the Eucharist as making the Paschal Mystery present again.
- J. Explain the effects of Holy Eucharist on the soul.
- K. Define and explain transubstantiation as a change in substance of the bread and wine into the body and blood of Christ.
- L. Define state of grace.
- M. Understand that one must be in a state of grace to receive the Eucharist.
- N.
- Ο.

7 –2.3 To understand the Sacraments of Healing as Reconciliation and Anointing of the Sick as those that celebrate God's forgiveness and the renewal of the spiritual and physical life

Scripture:"Is anyone among you suffering? He should pray. Is anyone in good spirits? He should sing praise. Is anyone among you sick? He should summon the presbyters of the church, and they should pray over him and anoint [him] with oil in the name of the Lord, and the prayer of the faith will save the sick person, and the Lord will raise him up. If he has committed any sins, he will be forgiven..." (James 5: 13-16)

Indicators

- A. Identify the form, matter, and minister of Reconciliation.
- B. Describe the liturgy of Reconciliation.
- C. Identify the scriptural foundations of Reconciliation.
- D. Explain the effects of Reconciliation on the soul.
- E. Identify the form, matter, and minister of Anointing of the Sick.
- F. Describe the ritual of Anointing of the Sick.
- G. Identify the scriptural foundations of Anointing of the Sick.
- H. Explain the effects of Anointing of the Sick on the soul.
- T.
- J.

Life in Christ	Essential Standard 3: Demonstrate comprehension of our life in		
	Christ through applying the moral teaching of Christ to one's daily life		
7 –3.1 To recognize that leadi	ing a moral life is based on following Jesus Christ as the Way, the Truth,		
and the Life *E* and *TOB*			
Scripture: "Amen, I say to y me." (Matthew 25:40)	you, whatever you did for one of these least brothers of mine, you did for		
	Indicators		
A. Explain how conscience he	lps us make good, moral decisions.		
B. Define morality.			
C. Analyze various acts as eith	her moral or immoral.		
D. Demonstrate how the Gold	en Rule and Beatitudes guide moral decision making.		
•	loving relationship using Sacred Scripture.		
F.			
G.			
7 –3.2 To recognize Theolog *TOB*	ical and Cardinal Virtues as the basis for moral decision making *E* and		
	on, make every effort to supplement your faith with virtue, virtue with self-control, self-control with endurance, endurance with devotion, devotion		
	affection with love." (2 Peter 1:5-7)		
	Indicators		
A. List and define Theological Fortitude).	(Faith, Hope, Charity) and Cardinal Virtues (Prudence, Justice, Temperance,		
,	is (Pride, Wrath, Lust, Gluttony, Sloth, Greed, Envy) oppose virtue.		
C. Identify and explain the Corporal and Spiritual Works of Mercy.			
D. Analyze the virtuous lives of	f saints and biblical characters.		
E. Describe virtues evident in	their personal lives and ways to grow in virtue.		
F. Participate appropriately in	the Circle of Grace Program.		
7 –3.3 To understand that liv	7 –3.3 To understand that living out our baptismal call includes evangelization *E*		
Scripture: The Sermon on the	e Mount (Matthew 5:1-11)		
	Indicators		
A. Define evangelization.			
B. Identify ways the Church we	orks in various cultures.		
• •	orks in various cultures. elization is how we live our lives as missionary disciples.		
• •			

Christian Prayer	Essential Standard 4: Demonstrate comprehension of the	
Cillistian Frayer	necessity of an authentic prayer life by developing a personal	
	relationship with the Lord	
7 –4.1 To participate in a va	ariety of prayers to deepen relationship with God personally and in	
Scripture: "Rejoice always.	Scripture: "Rejoice always. Pray without ceasing. In all circumstances give thanks, for this is the will of God for you in Christ Jesus." (1 Thessalonians 5: 16-18)	
	Indicators	
A. Define prayer as the path to intimacy with God.		
B. Recognize that prayer inv	rolves an interior silence and listening (Lectio and mediation).	
C. Participate in various com Benediction).	nmunity prayer opportunities (Mass, Reconciliation, Stations of the Cross,	
D. Recognize that prayer ca	n be intercessory for others on earth and in purgatory.	
personal prayers for each		
F. Identify each form of pray	er used in the Mass.	
-	as are the school of prayer for the Churchthe basis of Christian prayer.	
H.		
I.		
7 -4.2 Recognize Mary as a		
	who believed that what was spoken to you by the Lord would be fulfilled."	
Scripture: "Blessed are you		
Scripture: "Blessed are you (Luke 1:45)	who believed that what was spoken to you by the Lord would be fulfilled."	
Scripture: "Blessed are you (Luke 1:45)	Indicators eaning of attached prayers for this grade. (See page 96)	
Scripture: "Blessed are you (Luke 1:45) A. Recite and explain the me B. Recognize Mary as our m	Indicators eaning of attached prayers for this grade. (See page 96)	
Scripture: "Blessed are you (Luke 1:45) A. Recite and explain the me B. Recognize Mary as our m C. Describe Mary's life of pra	Indicators eaning of attached prayers for this grade. (See page 96) nother in prayer.	
Scripture: "Blessed are you (Luke 1:45) A. Recite and explain the me B. Recognize Mary as our m C. Describe Mary's life of pra	Indicators eaning of attached prayers for this grade. (See page 96) nother in prayer. eayer through her perfect surrender.	
A. Recite and explain the me B. Recognize Mary as our m C. Describe Mary's life of pra D. Recognize the importance	Indicators eaning of attached prayers for this grade. (See page 96) nother in prayer. eayer through her perfect surrender.	
A. Recite and explain the me B. Recognize Mary as our m C. Describe Mary's life of pra D. Recognize the importance E.	Indicators eaning of attached prayers for this grade. (See page 96) nother in prayer. eayer through her perfect surrender.	
Scripture: "Blessed are you (Luke 1:45) A. Recite and explain the me B. Recognize Mary as our m C. Describe Mary's life of pra D. Recognize the importance E. F.	Indicators eaning of attached prayers for this grade. (See page 96) nother in prayer. eayer through her perfect surrender.	
Scripture: "Blessed are your (Luke 1:45) A. Recite and explain the me B. Recognize Mary as our m C. Describe Mary's life of pra D. Recognize the importance E. F. 7 –4.3 To recognize the Eu Scripture: "Jesus said to th	Indicators eaning of attached prayers for this grade. (See page 96) nother in prayer. eayer through her perfect surrender. e of family prayer through the example of the Holy Family.	
Scripture: "Blessed are your (Luke 1:45) A. Recite and explain the me B. Recognize Mary as our m C. Describe Mary's life of pra D. Recognize the importance E. F. 7 –4.3 To recognize the Eu Scripture: "Jesus said to th	Indicators eaning of attached prayers for this grade. (See page 96) nother in prayer. eayer through her perfect surrender. e of family prayer through the example of the Holy Family. Indicators eayer through her perfect surrender. Indicators	
Scripture: "Blessed are your (Luke 1:45) A. Recite and explain the med B. Recognize Mary as our marked D. Recognize the importance E. F. 7 –4.3 To recognize the Europe Scripture: "Jesus said to the whoever believes in me will	Indicators eaning of attached prayers for this grade. (See page 96) nother in prayer. ayer through her perfect surrender. e of family prayer through the example of the Holy Family. acharist as the Church's central act of worship em, "I am the bread of life; whoever comes to me will never hunger, and never thirst" Bread of Life Discourse (John 6:35-69)	
Scripture: "Blessed are your (Luke 1:45) A. Recite and explain the med B. Recognize Mary as our marked C. Describe Mary's life of prediction of the composition of t	Indicators eaning of attached prayers for this grade. (See page 96) nother in prayer. eayer through her perfect surrender. e of family prayer through the example of the Holy Family. echarist as the Church's central act of worship em, "I am the bread of life; whoever comes to me will never hunger, and never thirst" Bread of Life Discourse (John 6:35-69) Indicators	
Scripture: "Blessed are your (Luke 1:45) A. Recite and explain the med B. Recognize Mary as our marked C. Describe Mary's life of prediction of the composition of t	Indicators eaning of attached prayers for this grade. (See page 96) nother in prayer. eayer through her perfect surrender. e of family prayer through the example of the Holy Family. Indicators In	

Profession of Faith	Essential Standard 1: Demonstrate comprehension of the Catholic faith through explanation of the Creed			
8–1.1 To articulate the found	ation of the Catholic Church as revealed through Scripture and Tradition			
Scripture: "And so I say to you, you are Peter, and upon this rock I will build my church, and the gates the netherworld shall not prevail against it." (Matthew 16:18)				
	Indicators			
A. Recount the story of Pente	cost and identify it as the "Birthday of the Church".			
B. Recount the story of the ea	rly Church (Stephen, Paul, Council of Jerusalem).			
C. Identify Christ's covenant expanding to the Gentiles which establishes the Church as universal (Par Apostle to the Gentiles).				
D. Identify how Peter is made	the leader and first pope of the Church.			
E.				
F.				
8–1.2 To understand the life and mission of Jesus Christ through Nicene Creed and Marks of the Church Scripture: "I pray for them. I do not pray for the world but for the ones you have given me, because they are yours, and everything of mine is yours and everything of yours is mine, and I have been glorified in them" (John 17:9-11)				
			Indicators	
			A. Define creed.	
B. Analyze Nicene and Apostles' Creed.				
C. Describe God as immanen	t and consubstantial.			
D. Define the marks of the Ch	urch: one, holy, catholic, and apostolic.			
E.				
F.				

8–1.3 To summarize important events in Church history conveyed through Sacred Tradition and Scripture.

Scripture: "If the world hates you, realize that it hated me first. If you belonged to the world, the world would love its own; but because you do not belong to the world, and I have chosen you out of the world, the world hates you." (John 15: 18-20)

Indicators

A. Identify how the persecuted Church helped spread Christianity throughout the known world. Possible examples of historical figures include:

Apostles

Sts. Perpetua and Felicity

St. Polycarp

St. Athanasius

St. Ignatius of Antioch

St. Justin Martyr

- B. Explain the importance of Constantine and the Edict of Milan in the development of the Church. Possible examples of historical figures include:
 - St. Ambrose
 - St. Augustine
- C. Identify the need for the rise of monasticism and its influence on the Church. Possible examples of historical figures include:
 - St. Anthony
 - St. Benedict

Sts. Cyril and Methodius

- St. Clare of Assisi
- St. Scholastica
- St. Francis of Assisi (mendicant order)
- St. Thomas Aguinas (mendicant order)
- D. Explain how the Schism of 1054 affected the Church. Possible examples of historical figures include:

Pope Leo IX

Patriarch Michael I

- E. Outline the impact of the Protestant Reformation and the Counter Reformation on the Church. Possible examples of historical figures include:
 - St. Catherine of Siena
 - St. Teresa of Avila
 - St. Ignatius of Loyola
 - St. Charles Borromeo
- F. Articulate key events and teachings at several ecumenical councils and how these councils defined and unified the Catholic Church. (Council of Jerusalem, Constantinople, Nicaea, Trent, and Vatican II)

 Possible examples of historical figures include:
 - St. Bonaventure

Pope St. Leo the Great

Pope Blessed Pius IX (Vatican I)

Pope St. John XXIII (Vatican II)

Pope St. Paul VI (Vatican II)

Pope St. John Paul II (Vatican II)

8

The Celebration of the Christian Mystery	Essential Standard 2: Demonstrate comprehension of the public worship of the Church by explaining the meaning and celebration of the liturgy and sacraments				
8 –2.1 To understand the m	eaning of the Sacrament of Confirmation in personal life *E*				
The spirit of the Lord shall re	I sprout from the stump of Jesse, and from his roots a bud shall blossom. est upon him: a spirit of wisdom and of understanding, a spirit of counsel nowledge and of fear of the Lord." (Isaiah 11:1-2) Indicators				
A. Identify Confirmation as a Sacrament of Initiation carrying an indelible character that seals the confirmance with the Gifts of the Holy Spirit.					
B. Identify and explain the Gi	ifts of the Holy Spirit. [Scripture above]				
C. Relate the Gifts of the Holy Spirit to the Fruits of the Holy Spirit.					
D. Identify how the Sacrament of Confirmation prepares us to assume the roles of disciple and witness to Christ.					
E. Identify the form, matter, a	and minister of Confirmation.				
F. Explain the effects of Confirmation on the soul.					
G. Understand that the Sacrament of Confirmation enlivens and matures the indwelling of the Holy Spirit in the soul received in Baptism.					
H. Describe the liturgy of Cor	nfirmation.				
<u></u>	nfirmation.				
H. Describe the liturgy of Cor	nfirmation.				
H. Describe the liturgy of Cor	nfirmation.				
H. Describe the liturgy of Corl. J. 8 – 2.2 To understand the S	Sacraments of Service (Matrimony and Holy Orders) as those directed				
H. Describe the liturgy of Corl. J. 8 – 2.2 To understand the Stoward the salvation of others so by others; some, because					
H. Describe the liturgy of Corl. J. 8 – 2.2 To understand the Stoward the salvation of others so by others; some, because	cacraments of Service (Matrimony and Holy Orders) as those directed ers as well as one's personal salvation *TOB* able of marriage because they were born so; some, because they were made they have renounced marriage for the sake of the kingdom of heaven.				
H. Describe the liturgy of Corl. J. 8 – 2.2 To understand the Stoward the salvation of others so by others; some, because	Sacraments of Service (Matrimony and Holy Orders) as those directed ers as well as one's personal salvation *TOB* able of marriage because they were born so; some, because they were made they have renounced marriage for the sake of the kingdom of heaven. ght to accept it." (Matthew 19:12) Indicators				
H. Describe the liturgy of Corl. J. 8 – 2.2 To understand the Stoward the salvation of othe Scripture: "Some are incapased by others; some, becaus Whoever can accept this ou	cacraments of Service (Matrimony and Holy Orders) as those directed ers as well as one's personal salvation *TOB* able of marriage because they were born so; some, because they were made they have renounced marriage for the sake of the kingdom of heaven. ght to accept it." (Matthew 19:12) Indicators and minister of Matrimony.				
H. Describe the liturgy of Corl. J. 8 – 2.2 To understand the Stoward the salvation of othe Scripture: "Some are incapased by others; some, because Whoever can accept this output of the salvation of the Scripture: "Some are incapased by others; some, because Whoever can accept this output of the salvation of	cacraments of Service (Matrimony and Holy Orders) as those directed ers as well as one's personal salvation *TOB* able of marriage because they were born so; some, because they were made they have renounced marriage for the sake of the kingdom of heaven. Indicators Indicators and minister of Matrimony.				
H. Describe the liturgy of Corl. J. 8 – 2.2 To understand the Stoward the salvation of othe Scripture: "Some are incapased by others; some, because Whoever can accept this outlined and the Stoward the salvation of othe Scripture: "Some are incapased by others; some, because Whoever can accept this outlined accept this outlined accept the liturgy of Matter 1.	cacraments of Service (Matrimony and Holy Orders) as those directed ers as well as one's personal salvation *TOB* able of marriage because they were born so; some, because they were made they have renounced marriage for the sake of the kingdom of heaven. Indicators Indicators and minister of Matrimony. Adations of Matrimony.				
H. Describe the liturgy of Corl. J. 8 – 2.2 To understand the Stoward the salvation of othe Scripture: "Some are incapased by others; some, because Whoever can accept this outlined and the salvation of othe Scripture: "Some are incapased by others; some, because Whoever can accept this outlined accept this outlined accept the liturgy of Matter C. Identify the Scriptural found D. Explain the effects of Matrix.	cacraments of Service (Matrimony and Holy Orders) as those directed ers as well as one's personal salvation *TOB* able of marriage because they were born so; some, because they were made they have renounced marriage for the sake of the kingdom of heaven. Indicators Indicators and minister of Matrimony. Adations of Matrimony.				

I. J.

G. Identify the Scriptural foundations of Holy Orders.

H. Explain the effects of Holy Orders on the soul.

Life in Christ	Essential Standard 3: Demonstrate comprehension of our life in				
	Christ through applying the moral teaching of Christ to one's daily life				
8 –3.1 To cultivate a reverence for all life and identify modern threats to that reverence					
Scripture: "The night is advanced, the day is at hand. Let us then throw off the works of darkness [and] put on the armor of light; let us conduct ourselves properly as in the day, not in orgies and drunkenness, not in promiscuity and licentiousness, not in rivalry and jealousy. But put on the Lord Jesus Christ, and make no provision for the desires of the flesh." (Romans 13:12-14)					
Indicators					
 A. Define sensitive issue suicide. 	es: euthanasia, abortion, end of life issues, genetic engineering, death penalty, and				
B. Identify how those sensitive issues are in direct opposition to respect for life.C. Identify sexuality as a gift from God and part of our entire personhood.					
E. Identify the four types of love: agape (divine love), philia (friends), storge (family), and eros (sexual					
F. Explain how the virtue of charity calls for genuine love of others as children of God.G. Recognize that sex is a gift from God that is reserved for marriage with a primary goal of procreunity.					
					H.
I.					
8 –3.2 To recognize the	impact of media in shaping our morality *TOB* *E*				
Scripture: "Yet I live, no longer I, but Christ lives in me; insofar as I now live in the flesh, I live by faith in					
the Son of God who has loved me and given himself up for me." (Galatians 2:20)					
the Son of God who has	Indicators				
A. Critically examine me	edia sources (internet, written material, broadcast videos, etc).				
A. Critically examine me B. Recognize that acts of	edia sources (internet, written material, broadcast videos, etc). can be objectively wrong in spite of good end or intentionends don't justify the means.				
A. Critically examine me B. Recognize that acts o C. Identify examples of v	edia sources (internet, written material, broadcast videos, etc). can be objectively wrong in spite of good end or intentionends don't justify the means. venial and mortal sins through the use of media (pornography, plagiarizing, cyber				
A. Critically examine me B. Recognize that acts of the complex of the co	edia sources (internet, written material, broadcast videos, etc). can be objectively wrong in spite of good end or intentionends don't justify the means.				
A. Critically examine me B. Recognize that acts of the complex of the co	edia sources (internet, written material, broadcast videos, etc). can be objectively wrong in spite of good end or intentionends don't justify the means. venial and mortal sins through the use of media (pornography, plagiarizing, cyber iTube videos, music, etc.).				

G.

8 –3.3 To identify and explain how Catholic Social Teaching obligates us to respond to the needs of others *E* Scripture: "God created mankind in his image; in the image of God he created them; male and female he created them. God blessed them and God said to them: Be fertile and multiply; fill the earth and subdue it. Have dominion over the fish of the sea, the birds of the air, and all the living things that crawl on the earth." (Genesis 1: 27-28) **Indicators** A. Identify and explain the Pillars of Catholic Social Teaching. B. Analyze the potential needs of those around them and how those needs could be met. C. Define subsidiarity as handling issues at the most local level possible. D. E. 8 –3.4 To understand that living as a confirmed Catholic means living out the New Evangelization *E* Scripture: "but sanctify Christ as Lord in your hearts. Always be ready to give explanation to anyone who asks you for a reason for your hope." (1 Peter 3:15) **Indicators** A. Define New Evangelization. B. Demonstrate the relationship between the New Evangelization and living it out. C. D. 8 – 3.5 To understand the missionary work of the Church through the work of vocations *TOB* and *E* Scripture: "I, then, a prisoner for the Lord, urge you to live in a manner worthy of the call you have received." (Ephesians 4:1) **Indicators** A. Compare and contrast the meanings of mission and missionary. Identify the work of the Church as missionary. C. Explain how every Catholic is missionary. D. Identify vocations (single, married, ordained, consecrated) and explain how all can be equally fulfilling. E. Understand the difference between religious and personal vocations. Explain the need for chastity in all vocations with Jesus as its model.

G. Explain that each vocation helps a person live in relationship with God and others.

Identify ways we can live as missionaries in our own community, parish, and/or school.

H. Examine the missionary lives of saints who have lived out each vocation.

	Christian Prayer Essential Standards 4: Demonstrate comprehension of the						
		necessity of an authentic prayer life by developing a personal					
		relationship with the Lord					
>	8 –4.1 To participate and practice various forms of traditional Catholic prayers						
	Scripture: "He was praying in a certain place, and when he had finished, one of his disciples said to him, "Lord, teach us to pray just as John taught his disciples." He said to them, "When you pray, say: Father, hallowed be your name, your kingdom come. Give us each day our daily bread and forgive us our sins for we ourselves forgive everyone in debt to us, and do not subject us to the final test." (Luke 11:1-4)						
	Indicators						
	A. Identify the Liturgy of the Hours as the perpetual prayer of the Church.						
	B. Participate in a variety of expressions of prayer (contemplation, meditation, communal, personal, spontaneous, Lectio Divina, novena).						
	C. Practice prayer with the Psalms.						
	D. Identify obstacles to prayer.						
	E.						
	F.						
	8 –4.2 To recognize the sain	ts as models of prayer					
Scripture: "Mary said, "Behold, I am the handmaid of the Lord. May it be done to me according to your word." Then the angel departed from her." (Luke 1:38)							
Indicators							
	A. Recite and explain the mea	aning prayers attached to this grade. (See page 96)					
	B. Describe the prayer life of v	various canonized saints.					
	C.						
	D.						

Essential Prayers and Optional Prayers

Grades Pre K-Kdg	Grade 1	Grade 2	Grade 3
Sign of the Cross	Sign of the Cross	Sign of the Cross	Sign of the Cross
Glory Prayer	Glory Prayer	Glory Prayer	Glory Prayer
The Lord's Prayer	The Lord's Prayer	The Lord's Prayer	The Lord's Prayer
Hail Mary	Hail Mary	Hail Mary	Hail Mary
Meal Prayers	Meal Prayers	Meal Prayers	Meal Prayers
	Guardian Angel Prayer	Guardian Angel Prayer	Guardian Angel Prayer
	Act of Contrition	Act of Contrition	Act of Contrition
OPTIONAL PRAYERS		Reconciliation	Reconciliation
Guardian Angel Prayer		Liturgy of the Word	Liturgy of the Word
Act of Contrition	OPTIONAL PRAYERS	Liturgy of the Eucharist	Liturgy of the Eucharist
Liturgy of the Word	Reconciliation	First Communion	Communion
Liturgy of the Eucharist	Liturgy of the Word	Apostles Creed	Apostles Creed
	Liturgy of the Eucharist	Ten Commandments	Ten Commandments
	First Communion		Sacraments
		OPTIONAL PRAYERS	Nicene Creed
		Spontaneous Prayer	Order of Mass
		Sacraments	
		Devotions	OPTIONAL PRAYERS
		Nicene Creed	Spontaneous Prayer
		Rosary / Mysteries	Rosary / Mysteries
		Stations of the Cross	Stations of the Cross
			Benediction

Essential Prayers and Optional Prayers

Grade 4 and 5	Grade 6	Grade 7 and 8
Sign of the Cross	Sign of the Cross	Sign of the Cross
Glory Prayer	Glory Prayer	Glory Prayer
The Lord's Prayer	The Lord's Prayer	The Lord's Prayer
Hail Mary	Hail Mary	Hail Mary
Meal Prayers	Meal Prayers	Meal Prayers
Guardian Angel Prayer	Guardian Angel Prayer	Guardian Angel Prayer
Act of Contrition	Act of Contrition	Act of Contrition
Reconciliation	Reconciliation	Reconciliation
Liturgy of the Word	Liturgy of the Word	Liturgy of the Word
Liturgy of the Eucharist	Liturgy of the Eucharist	Liturgy of the Eucharist
Communion	Communion	Communion
Apostles Creed	Apostles Creed	Apostles Creed
Ten Commandments	Ten Commandments	Ten Commandments
Sacraments	Sacraments	Sacraments
Nicene Creed	Nicene Creed	Nicene Creed
Order of Mass	Order of Mass	Order of Mass
Rosary / Mysteries	Rosary / Mysteries	Rosary / Mysteries
Stations of the Cross	Stations of the Cross	Stations of the Cross
Benediction	Benediction	Benediction
	Precepts of the Church	Precepts of the Church
OPTIONAL PRAYERS	Theological and Cardinal Virtues	Theological and Cardinal Virtues
Spontaneous Prayer		Memorare
Precepts of the Church	OPTIONAL PRAYERS	
Theological and Cardinal Virtues	Spontaneous Prayer	OPTIONAL PRAYERS
Act of Faith	Act of Faith	Spontaneous Prayer
Act of Hope	Act of Hope	Act of Faith
Act of Love	Act of Love	Act of Hope
Memorare	Memorare	Act of Love
Angelus	Angelus	Angelus
Canticle of Mary	Canticle of Mary	Canticle of Mary
Family Prayer	Family Prayer	Family Prayer
Prayer of St. Francis	Prayer of St. Francis	Prayer of St. Francis
Morning Prayer	Morning Prayer	Morning Prayer
Evening Prayer	Evening Prayer	Evening Prayer
New Commandment	New Commandment	New Commandment
Canticle of Zechariah	Canticle of Zechariah	Canticle of Zechariah
Canticle of Simeon	Canticle of Simeon	Canticle of Simeon
Praying the Scriptures	Praying the Scriptures	Praying the Scriptures
Meditate on the Scriptures	Meditate on the Scriptures	Meditate on the Scriptures